

Morgan Lewis



BLOCKBUSTER BIOLOGICS REVIEW Quarterly Update – July 2022

Christopher J. Betti, Ph.D. Maria E. Doukas Kelly A. Plummer, Ph.D.

© 2022 Morgan, Lewis & Bockius LLP



Blockbuster Biologics Newsletter 2Q 2022 Update

Welcome to our quarterly update relating to biologics and biosimilars, including post-grant and patent litigation challenges to blockbuster biologics.

Since the enactment of the Biologics Price Competition and Innovation Act (BPCIA), 36 biosimilars have been approved, 22 of which have launched.

Notably, since our last update, Genentech filed another suit relating to Herceptin, and Regeneron filed an antitrust suit against Amgen relating to Praluent.

Strikingly, the number of post-grant challenges against biologics patents has precipitously dropped since reaching a peak in 2017.

In legislative developments, the Senate Committee on Health, Education, Labor and Pensions (HELP) released the latest version of its Food and Drug Administration (FDA) user fee reauthorization bill, which would allow for tentative interchangeable approvals and shared first interchangeable exclusivity for multiple first filers.

We hope you find this update informative. As always, please feel free to reach out to us with any questions.

— Chris, Maria, and Kelly

Table of Contents

1. Quarterly Post-Grant Update						
A. Inter Partes Reviews (IPRs)	5					
i. Developments	6					
ii. IPRs by Reference Product	7					
iii. IPR Timeline	8					
iv. Types of Claims Being Challenged	9					
v. IPR Scorecard – Institution	10					
vi. IPR Scorecard – Final Written Decisions (FWDs)	12					
vii. IPR Appeals	14					
B. Post-Grant Reviews (PGRs)	21					

Table of Contents (cont.)

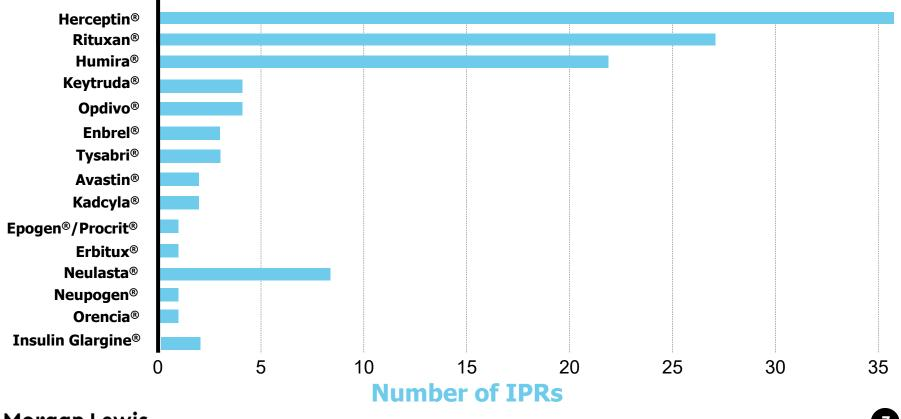
2. US Biosimilar-Related Patent Litigations						
i. Developments	23					
ii. Scorecard	27					
3. Legislative and Regulatory Updates						
4. Biosimilar Approvals and Launches						
5. Contacts 5						
6. Appendix – IPR Detailed Analysis	57					

INTER PARTES REVIEWS (IPRS)

> Quick statistics:

- The current institution rate for IPR challenges to patents that claim biologics is 37% (excludes IPRs that have settled or otherwise been terminated).
- > Of those IPRs instituted and that have gone to final written decision (FWD), 43% have resulted in the challenged claims being held unpatentable with 60% having mixed results.
- > On April 14, 2022, the Federal Circuit reversed the PTAB's decision holding that claims in Amgen's patent related to Neulasta are invalid as obvious.

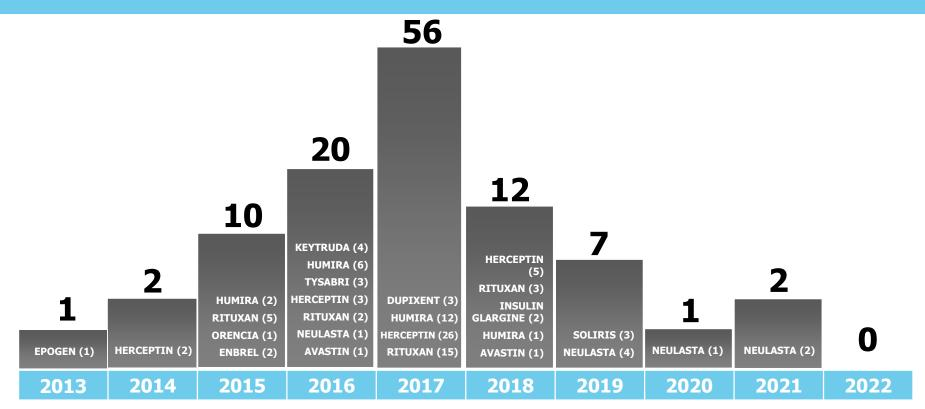
IPRs by Reference Product



Morgan Lewis

7

IPR Timeline

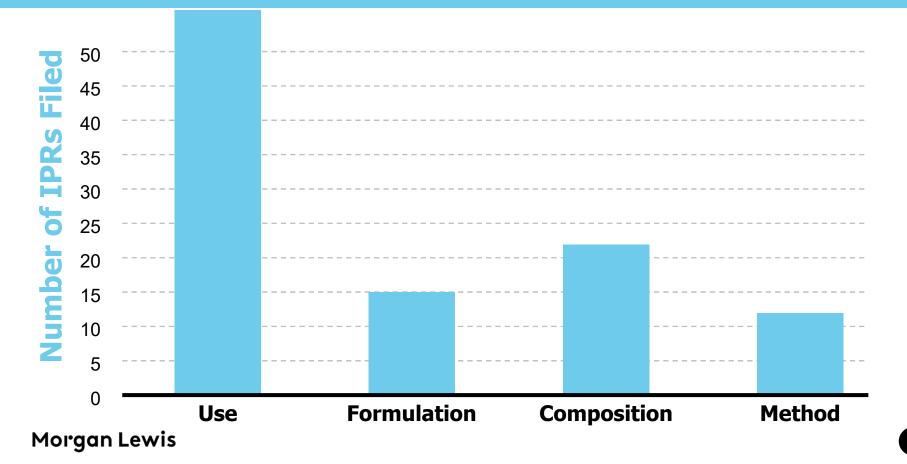


US Patent and Trademark Office (USPTO)

Morgan Lewis

(Fiscal Year: October–September)

Types of Claims Being Challenged



IPR Scorecard – Institution

Product (# of IPRs)	Challenger	Pend. Inst.	Pet. Not Inst.	Sett. Term.	Inst.*
	Amgen	0	2	-	-
Humira (22)	Boehringer Ingelheim	0	-	-	2
11uiiiia (22)	Coherus	0	5	2	3
	Sandoz	0	6	2	-
	Boehringer Ingelheim	0	1	2	-
Rituxan (27)	Celltrion	0	6	2	3
	Pfizer	0	5	3	3
	Sandoz	0	2	-	-
	Phigenix	0	1	-	1
	Mylan	0	-	2	-
	Hospira	0	1	-	5
Herceptin (36)	Celltrion	0	-	1	6
	Pfizer	0	5	2	4
	Samsung	0	1	-	5
	Boehringer Ingelheim	0	-	2	-
Tysabri (3)	Swiss Pharma	0	3	-	-

IPR Scorecard – Institution (cont.)

Product (# of IPRs)	Challenger	Pend. Inst.	Pet. Not Inst.	Sett. Term.	Inst.*
Avastin (2)	Hospira	0	1	-	1
Orencia (1)	Momenta	0	-	-	1
	Apotex	0	-	-	1
	Fresenius Kabi	0	1	2	-
Neulasta (8)	Kashiv Biosciences	0	-	2	-
	Lupin	0	1	-	-
	Hospira	0	-	1	0
Enbrel (3)	Kyle Bass	0	1	-	-
	Coherus	0	2	-	-
Epogen (1)	Hospira	0	-	1	-
Keytruda (4)	Merck	0	0	4	-
Dupixent (3)	Sanofi-Aventis	0	1	-	2
Soliris (3)	Amgen	0	0	-	3
Insulin Glargine (2)	Mylan	0	0	-	2
тот	ALS	0	45	28	42

Institution rate = 42/115 = 37%

* IPRs instituted but later settled or otherwise terminated are not included

IPR Scorecard – Final Written Decisions (FWDs)

Product (# of IPRs)	Challenger	Inst.*	FWD (invalid)	FWD (upheld)	Mixed
	Amgen	-	-	-	-
Humira (22)	Boehringer Ingelheim	2	2	-	-
nuillia (22)	Coherus	3	3	-	-
	Sandoz	-	-	-	-
	Boehringer Ingelheim	-	-	-	-
Rituxan (27)	Celltrion	3	1	1	-
KILUXdii (27)	Pfizer	3	1	1	-
	Sandoz	-	-	-	-
	Phigenix	1	-	1	-
	Mylan	-	-	-	-
	Hospira	5	3	2	-
Herceptin (36)	Celltrion	6	2	2	2
	Pfizer	4	1	-	2
	Samsung	5	1	2	2
	Boehringer Ingelheim	-	-	-	-

IPR Scorecard – FWDs (cont.)

Product (# of IPRs)	Challenger	Inst.*	FWD (invalid)	FWD (upheld)	Mixed
Tysabri (3)	Swiss Pharma	-	-	-	-
Avastin (2)	Hospira	1	1	-	-
Orencia (1)	Momenta	1	-	1	-
	Apotex	1	-	1	-
Neulasta (5)	Fresenius Kabi	1	-	-	-
	Kashiv Biosciences	2	-	-	-
Enbrel (3)	Kyle Bass	-	-	-	-
	Coherus	-	-	-	-
Epogen (1)	Hospira	-	-	-	-
Keytruda (4)	Merck	-	-	-	-
Dupixent (3)	Sanofi-Aventis	2	1	1	-
Insulin Glargine (2)	Mylan	2	2	-	-
тот	ALS	42	18	12	6

Invalidation rate = 18/42 = 43%, with mixed results for 60%

* IPRs instituted but later settled or otherwise terminated are not included

Blockbuster Biologics: IPR Appeals (Humira)

Patent Owner	Challenger	Patent No.	IPR No. (Appeal No.)	Decision Appealed	Status of Appeal
AbbVie	Coherus	8,889,135	2016-00172 (2017-2304)	Claims Invalid	All of these appeals have been consolidated
AbbVie	Boehringer Ingelheim	8,889,135	2016-00408 (2017-2362)	Claims Invalid	 Federal Circuit affirmed five FWDs, finding claims unpatentable as obvious
AbbVie	Boehringer Ingelheim	8,889,135	2016-00409 (2017-2363)	Claims Invalid	
AbbVie	Coherus	9,017,680	2016-00188 (2017-2305)	Claims Invalid	
AbbVie	Coherus	9,073,987	2016-00189 (2017-2306)	Claims Invalid	

Blockbuster Biologics: IPR Appeals (Rituxan)

Patent Owner	Challenger	Patent No.	IPR No. (Appeal No.)	Decision Appealed	Status of Appeal
Genentech	Celltrion	7,820,161	2016-1614 (2018-1885) 2017-01115 joined (2018-1924)	Claims Valid	 Appeal No. 2016-1614 voluntarily dismissed Appeal No. 2018-1885 dismissed with prejudice as part of Settlement and License Agreement Appeal No. 2018-1924 dismissed as part of litigation settlement (Case No. 18-574-RMB-KMW (D.N.J.))
Biogen	Pfizer	8,821,873	2017-01168 (2019-1364)	Claims Invalid	 Biogen challenging constitutionality of IPRs Pfizer not participating in appeal USPTO intervened in appeal Parties voluntarily dismissed appeal Issues fully briefed Affirmed Board's decision

Blockbuster Biologics: IPR Appeals (Herceptin)

Patent Owner	Challenger	Patent No.	IPR No. (Appeal No.)	Decision Appealed	Status of Appeal
Genentech	Hospira	7,807,799	2016-01837 (2018-1933)	Claims Invalid	 USPTO intervened Affirmed Board's decision that challenged claims as unpatentable on anticipation and obviousness grounds
Genentech	Hospira	7,846,441	2017-00731 (2019-1263)	Claims Invalid	 Hospira withdrew as party due to settlement, and USPTO intervened Lead case – consolidated with 2019-1267 Appeal submitted on briefs Affirmed Board's decision that challenged claims as unpatentable on obviousness grounds
Genentech	Celltrion	7,846,441	2017-01121 (2019-1267)	Claims Invalid	USPTO intervenedConsolidated with 2019-1263Affirmed Board's decision
Genentech	Hospira	6,627,196	2017-00804/ 2017-01958 joined (2019-1173)	Claims Valid	 Lead case – consolidated with 2019-1174 Appeal voluntarily dismissed

Blockbuster Biologics: IPR Appeals (Herceptin) (cont.)

Patent Owner	Challenger	Patent No.	IPR No. (Appeal No.)	Decision Appealed	Status of Appeal
Genentech	Hospira	7,371,379	2017-00805/ 2017-01959 joined (2019-1174)	Claims Valid	Consolidated with 2019-1173Appeal voluntarily dismissed
Genentech	Celltrion	6,627,196	2017-01139 (2019-1258)	Claims Valid	Consolidated with 2019-1259Parties dismissed appeal
Genentech	Celltrion	7,371,379	2017-01140 (2019-1259)	Claims Valid	Consolidated with 2019-1258Parties dismissed appeal
Genentech	Hospira	7,892,549	2017-00737/ 2017-01960 joined (2019-1265)	Claims Invalid	 Hospira withdrew as party due to settlement Samsung Bioepis withdrew as party Lead – consolidated with 2019-1270 Affirmed Board's decision that challenged claims as unpatentable on obviousness grounds
Genentech	Celltrion	7,892,549	2017-01122 (2019-1270)	Claims Invalid	USPTO allowed to interveneAffirmed Board's decision

Blockbuster Biologics: IPR Appeals (Neulasta)

Patent Owner	Challenger	Patent No.	IPR No. (Appeal No.)	Decision Appealed	Status of Appeal
Amgen	Apotex	8,952,138	2016-01542 (2019-2171)	Claims Invalid	 Amgen filed Notice of Appeal USPTO allowed to intervene Board found claims 1-24 of the '138 Patent unpatentable as obvious, and Federal Circuit reversed

Blockbuster Biologics: IPR Appeals (Avastin)

Patent Owner	Challenger	Patent No.	IPR No. (Appeal No.)	Decision Appealed	Status of Appeal
Genentech	Hospira	7,622,115	2016-01771 (2018-1959)	Claims Invalid	 Includes constitutional challenge regarding retroactive application of IPR to pre-AIA patent United States intervened Oral argument held July 11, 2019 Judgment affirmed

Blockbuster Biologics: IPR Appeals (Orencia)

Patent Owner	Challenger	Patent No.	IPR No. (Appeal No.)	Decision Appealed	Status of Appeal
Bristol-Myers Squibb	Momenta	8,476,239	2015-01537 (2017-1694)	Claims Valid	 Federal Circuit dismissed appeal for lack of standing/jurisdiction and for mootness

Post-Grant Reviews (PGRs)

 Only one PGR has been filed to date in connection with a blockbuster biologic (US 9,856,287)

Product (# IPRs)	Challenger	Pend. Inst.	Pet. Not Inst.	Sett. Term.	Inst.
Neupogen (1)	Adello/Apotex	-	-	-	1

US BIOSIMILAR-RELATED PATENT LITIGATIONS

US Biosimilar Litigations: Developments

> Herceptin Litigation: *Genentech v. Tanvex*

> On June 2, 2022, Genentech filed suit against Tanvex in the Southern District of California regarding Tanvex's submission of a Herceptin biosimilar

> Genentech asserted infringement of three patents

US Biosimilar Litigations: Developments (cont.)

> Praluent Litigation: *Regeneron v. Amgen*

- > On May 27, 2022, Regeneron filed a complaint against Amgen in the District of Delaware alleging various antitrust violations, including:
 - > Multiple counts alleging violation of Section 1 and Section 2 of the Sherman Act
 - > Counts alleging violation of both California's Unfair Competition Law and California's Unfair Practices Act

US Biosimilar Litigations: Developments (cont.)

> Summary of 10 Humira Biosimilar Settlements

Party	US Market Entry	EP Market Entry
Amgen	January 31, 2023	October 16, 2018
Biogen and Samsung Bioepis	June 30, 2023	October 16, 2018
Mylan	July 31, 2023	
Sandoz	September 30, 2023	October 16, 2018
Fresenius Kabi	September 30, 2023	Upon approval
Momenta	November 20, 2023	
Pfizer	November 20, 2023	
Coherus	December 15, 2023	
Boehringer Ingelheim	July 1, 2023	
Alvotech	July 1, 2023	

US Biosimilar Litigations: Developments (cont.)

> Products in patent litigation that we are monitoring include:

Neupogen

Remicade

>

- > Avastin > Herceptin >
- > Enbrel > Humira
- > Epogen > Neulasta
- > These litigations are summarized on the following slides

Blockbuster Biologics: US Litigation Scorecard – Humira

Product (# of litigations)	Case Name	Case No. (Jurisdiction)	# of Asserted Patents	Types of Claims*	Status
	AbbVie v. Amgen	No. 16-666-MSG (D. Del.)	10	M, F, U, C	 Settled – US launch of Amjevita expected January 31, 2023
	AbbVie v. Boehringer Ingelheim	No. 17-1065-SLR (D. Del.)	8	M, F, U, C	 Parties stipulated to dismissal
Humira (7)	AbbVie v. Sandoz	No. 18-12668 (D.N.J.)	2	U, F	 Settled – US launch of Hyrimoz expected September 20, 2023
	Coherus v. Amgen	No. 19-00139 (D. Del.)	3	С	 Parties stipulated to dismissal Amgen's filed motion for determination of exceptional case and award of fees denied

*See slide 58 for legend of abbreviations.

Blockbuster Biologics: US Litigation Scorecard – Humira (cont.)

Product (# of litigations)	Case Name	Case No. (Jurisdiction)	# of Asserted Patents	Types of Claims*	Status
Humira (7)	AbbVie v. Alvotech	No. 21-2258 (N.D. III.)	4	F, M, U	 Court denied motion to dismiss on August 23, 2021 and entered a scheduling order on September 20, 2021 Trial set for August 2022, and court plans to issue trial decision by end of October 2022 Defendant agreed not to launch in the United States until after court's trial decision Settled on March 8, 2022
	Alvotech v. AbbVie	No. 21-00265 (E.D. Va.)	4	F, M, U	 On October 22, 2021, E.D. Va. court transferred case to the N.D. Ill. Dismissed AbbVie's pending motion to dismiss as moot Settled on March 8, 2022
	AbbVie v. Alvotech	No. 21-02899 (N.D. III.) egend of abbreviations.	58	F, M, U	Complaint filed May 28, 2021Settled on March 8, 2022

-

Blockbuster Biologics: US Litigation Scorecard – Rituxan

Product (# of litigations)	Case Name	Case No. (Jurisdiction)	# of Asserted Patents	Types of Claims	Status
	Genentech v. Sandoz	No. 17-13507-RMB-KMW (D.N.J.)	24	M, U, C	 Stipulated dismissal without prejudice Sandoz decided not to pursue its FDA submission for its biosimilar
Rituxan (4)	Celltrion v. No. 18-276-JSW Genentech (N.D. Cal.) No. 18-2161 (Fed. Cir.) (consolidated with No. 18-2160)		37	M, U	 Genentech's motion to dismiss granted Final judgment appealed to Federal Circuit Appeal voluntarily dismissed
	Genentech v. Celltrion	No. 18-574-RMB-KMW (D.N.J.)	40	M, U, C	• Settled
	Genentech v. Celltrion	No. 18-11553 (D.N.J.) (consolidated with No. 18-574-RMB-KMW)	18 (Claims mirror those of No. 18-574-RMB-KMW– filed to ensure compliance with BPCIA)	M, U, C	• Settled

Blockbuster Biologics: US Litigation Scorecard – Herceptin

Product (# of litigations)	Case Name	Case No. (Jurisdiction)	# of Asserted Patents	Types of Claims	Status
	Celltrion v. Genentech	No. 18-274-JSW (N.D. Cal.) No. 18-2160 (Fed. Cir.)	38	M, U, C	 Genentech's motion to dismiss granted Final judgment appealed to Federal Circuit Appeal voluntarily dismissed
Herceptin (6)	Genentech v. Celltrion	No. 18-095-CFC (D. Del.)	40	M, U, C	 All Delaware cases were before Judge Connolly and coordinated <i>Markman</i> hearing April 2019 Trial in December 2019 Lead case Settled
	Genentech v. Pfizer	No. 17-1672-CFC (D. Del.)	40	M, U, C	• Settled

Blockbuster Biologics: US Litigation Scorecard – Herceptin (cont.)

Product (# of litigations)	Case Name	Case No. (Jurisdiction)	# of Asserted Patents	Types of Claims	Status
	Genentech v. Amgen	No. 18-924-CFC (D. Del.)	37	M, U, C	 Parties stipulated to dismissal on July 7, 2020
Herceptin (6)	Genentech v. Celltrion	No. 18-1025-CFC (D. Del.)	40	M, U, C	Settled
	Genentech v. Samsung Bioepis	No. 18-01363-CFC (D. Del.)	21	M, U, C	Dismissed due to settlement

Blockbuster Biologics: US Litigation Scorecard – Neupogen

Product (# of litigations)	Case Name	Case No. (Jurisdiction)	# of Asserted Patents	Types of Claims	Status
Neupogen (7)	Amgen v. Sandoz	No. 14-04741-RS (N.D. Cal.) No. 15-1499 (Fed. Cir.) Nos. 15-1039, 15-1195 (Supreme Court) No. 18-1551 (Fed. Cir.)	1	Μ	 Complaint alleged Sandoz violated BPCIA by (1) failing to provide its aBLA and manufacturing information within 20 days of FDA acceptance and (2) providing notice of commercial marketing before FDA approval of its aBLA District court ruled in favor of Sandoz; on appeal, Federal Circuit and Supreme Court did the same District court subsequently granted Sandoz's motion for summary judgment of noninfringement; affirmed on appeal Petition for rehearing en banc denied
	Amgen v. Apotex	No. 15-62081-JIC (S.D. Fla.)	2	М, С	 Consolidated with Amgen v. Apotex pegfilgrastim (Neulasta) litigation, No. 15-61631, where district court entered judgment of noninfringement for Sandoz Affirmed

Blockbuster Biologics: US Litigation Scorecard – Neupogen (cont.)

Product (# of litigations)	Case Name	Case No. (Jurisdiction)	# of Asserted Patents	Types of Claims	Status
Neupogen (7)	Amgen v. Kashiv	No. 18-3347-JMV-SCM (D.N.J.)	17	Μ	 Amended Complaint filed, reducing number of patents to four and naming Amneal Pharmaceuticals as co-defendant Amneal moved to dismiss Amended Complaint for failure to state claim and lack of subject-matter jurisdiction Claim construction briefed On June 10, 2019, Kashiv substituted in place of Adello On November 25, 2019, parties stipulated to dismissal without prejudice
	Amgen v. Hospira	No. 18-1064 (D. Del.)	1	Μ	 Parties stipulated to dismiss all claims and counterclaims with prejudice
	Sandoz v. Amgen	No. 19-00977 (N.D. Cal.)	1	М	 Sandoz voluntarily dismissed action without prejudice

Blockbuster Biologics: US Litigation Scorecard – Neupogen (cont.)

Product (# of litigations)	Case Name	Case No. (Jurisdiction)	# of Asserted Patents	Types of Claims	Status
	Amgen v. Tanvex	No. 19-1374-AJB-MSB (S.D. Cal.)	1	Μ	 Complaint and Answer to Complaint filed On December 19, 2019, parties entered into stipulation of dismissal without prejudice
Neupogen (7)	Amgen v. Hospira	No. 20-561 (D. Del.)	1	Μ	 Parties filed stipulation of dismissal with prejudice

Blockbuster Biologics: US Litigation Scorecard – Neulasta

Product (# of litigations)	Case Name	Case No. (Jurisdiction)	# of Asserted Patents	Types of Claims	Status
Neulasta (7)	Amgen v. Apotex	No. 15-61631-JIC (S.D. Fla.) No. 16-1308 (Fed. Cir.) No. 17-1010 (Fed. Cir.) No. 16-332 (Supreme Court)	2	M, F	 Amgen found not to infringe Supreme Court denied Apotex's petition for certiorari Federal Circuit affirmed district court ruling District court: granted Amgen's motion for summary judgment re: invalidity defenses except nonenablement awarded judgment of noninfringement for Apotex dismissed Apotex's nonenablement defense without prejudice
	Amgen v. Sandoz	No. 16-1276-SRC-CLW (D.N.J.)	Litigation over whether Sandoz violated BPCIA	NA	 Dismissed after Sandoz restarted patent- dance negotiations

Blockbuster Biologics: US Litigation Scorecard – Neulasta (cont.)

Product (# of litigations)	Case Name	Case No. (Jurisdiction)	# of Asserted Patents	Types of Claims	Status
Neulasta (7)	Amgen v. Sandoz	No. 16-02581-RS (N.D. Cal.) No. 18-1552 (Fed. Cir.) (consolidated with No. 18-1551)	2	M, F	 On appeal, fully briefed, pending scheduling of oral argument Summary judgment of noninfringement granted for Sandoz Affirmed
	Amgen v. Coherus	No. 17-546-LPS (D. Del.) No. 18-1993 (Fed. Cir.)	1	Μ	 Court granted Coherus's motion to dismiss for failure to state a claim Judgment entered against Amgen, and case was dismissed Affirmed

Blockbuster Biologics: US Litigation Scorecard – Neulasta (cont.)

Product (# of litigations)	Case Name	Case No. (Jurisdiction)	# of Asserted Patents	Types of Claims	Status
Neulasta (7)	Amgen v. Mylan	No. 17-1235-MRH (W.D. Pa.)	2	Μ	 Claim Construction Order issued Amgen ordered to file, with infringement contentions, a statement identifying facts relied on outside of Mylan's FDA filings Motion for summary judgment of noninfringement of US Patent No. 9,643,997 filed – ruling deferred Abeyance in place, pending further order to be issued around August 14, 2019 Parties stipulated to noninfringement of US Patent No. 9,643,997
	Amgen v. Apotex	No. 18-61828 (S.D. Fla.)	1	Μ	 District court denied Apotex's motion to dismiss Amgen's complaint for failure to state a claim Joint Claim Construction Statement filed Accord Biopharma substituted in place of Apotex as defendant in August 2019 On November 14, 2019, parties entered into stipulation of dismissal without prejudice

Blockbuster Biologics: US Litigation Scorecard – Neulasta (cont.)

Product (# of litigations)	Case Name	Case No. (Jurisdiction)	# of Asserted Patents	Types of Claims	Status
Neulasta (7)	Amgen v. Hospira	No. 20-201 (D. Del.)	1	Μ	 Complaint filed February 11, 2020 Hospira and Pfizer filed motion to dismiss for failure to state a claim, arguing that Amgen surrendered subject-matter during prosecution Motion to dismiss denied Case stayed following Claim Construction Order until decision made as to whether early summary judgment practice as to noninfringement should be entertained Settled and jointly dismissed by the parties on March 18, 2022

Blockbuster Biologics: US Litigation Scorecard – Enbrel

Product (# of litigations)	Case Name	Case No. (Jurisdiction)	# of Asserted Patents	Types of Claims	Status
Factoria (2)	Immunex v. Sandoz	No. 16-01118-CCC-JBC (D.N.J.) No. 20-1037 (Fed. Cir.)	5	C, F, U	 Before trial, Sandoz stipulated to infringement to certain asserted claims of two of the five patents-in-suit Bench trial held in September 2018 and district court judge ruled in favor of Immunex, holding that patents-in-suit were valid Sandoz appealed to Federal Circuit Federal Circuit affirmed on July 1, 2020 Petition for rehearing en banc denied
Enbrel (2)	Immunex v. Samsung Bioepis	No. 19-11755-CCC (D.N.J.)	5	C, U, M, F	 Court entered final judgment and permanent injunction against Samsung Bioepis on November 3, 2021 Permanent injunction in effect until April 24, 2029, when patents expire

Blockbuster Biologics: US Litigation Scorecard – Epogen

Product (# of litigations)	Case Name	Case No. (Jurisdiction)	# of Asserted Patents	Types of Claims	Status
Epogen (1)	Amgen v. Hospira	No. 15-839-RGA (D. Del.) No. 16-2179 (Fed. Cir.) (appeal was dismissed) No. 19-1067 and No. 19-1102 (Fed. Cir.)	2	С, М	 Jury found infringement and awarded \$70M in damages Final judgment entered with pre- and post-judgment interest Hospira appealed, arguing that all of its batches of product should be subject to safe-harbor provision about which jury was given erroneous instructions Amgen responded that there was sufficient evidence supporting jury's finding that only seven of 21 drug batches qualified for safe harbor Oral argument held September 30, 2019 Judgment affirmed December 16, 2019 Petition for rehearing and petition for rehearing en banc denied

Blockbuster Biologics: US Litigation Scorecard – Avastin

Product (# of litigations)	Case Name	Case No. (Jurisdiction)	# of Asserted Patents	Types of Claims	Status
	Genentech v. Amgen	No. 17-165-GMS (D. Del.)	Litigation over violations of BPCIA	NA	 Dismissed complaint without prejudice
	Amgen v.No. 17-7349-GW-AGRGenentech(C.D. Cal.)		27	M, C, F, U	 Genentech's motion to dismiss for lack of subject-matter jurisdiction granted
Avastin (8)	Genentech v. Amgen	No. 17-1407-CFC (D. Del.)	24	M, C, F, U	 Consolidated with No. 17-1471 Lead case Granted Genentech's motion to dismiss Amgen's counterclaims, seek declaratory judgment that two patents are invalid, unenforceable, and not infringed for lack of subject-matter jurisdiction Joint stipulation of dismissal filed on July 7, 2020
	Genentech v. Amgen	No. 17-1471-CFC (D. Del.)	25	M, C, F, U	Consolidated with No. 17-1407
	Genentech v. Pfizer	No. 19-00638-CFC (D. Del.)	22	M, C, F, U	Settled

Blockbuster Biologics: US Litigation Scorecard – Avastin (cont.)

Product (# of litigations)	Case Name	Case No. (Jurisdiction)	# of Asserted Patents	Types of Claims	Status
Avastin (8)	<i>Genentech v. Immunex and Amgen</i>	No. 19-00602-CFC (D. Del.) No. 19-2155 (Fed. Cir.)	14	M, C, F, U	 Genentech's motion to enforce statutory prohibition on commercial marketing and TRO denied Federal Circuit denied Genentech's motion for an injunction pending appeal Genentech appealed regarding commercial marketing Federal Circuit affirmed
	Genentech v. Samsung Bioepis	No. 20-cv-00859 (D. Del.)	14	M, C, F, U	Complaint filed June 28, 2020
	Genentech v. Centus	No. 20-cv-00361 (E.D. Tex.)	10	M, U	 Complaint filed November 12, 2020 Parties filed joint motion to stay all deadlines and notice of settlement Motion to dismiss with prejudice granted due to parties' settlement

Blockbuster Biologics: US Litigation Scorecard – Remicade

Product (# of litigations)	Case Name	Case No. (Jurisdiction)	# of Asserted Patents	Types of Claims	Status
Remicade (5)	Janssen v. Celltrion	No. 15-10698-MLW (D. Mass.) No. 17-1120 (Fed. Cir.)	2	C, U	 Partial summary judgment of invalidity granted with respect to one patent ('471 patent) Federal Circuit dismissed appeal as moot upon affirming decision in appeal (No. 17-1257) from ex parte reexamination ruling by USPTO that same patent's claims are unpatentable for double patenting Dismissed without prejudice in favor of No. 17-11008
	Janssen v. Celltrion	No. 16-11117-MLW (D. Mass.)	1	M (cell culture media)	 Dismissed without prejudice in favor of No. 17-11008
	Janssen v. HyClone	No. 16-00071-BCW (D. Utah)	1	M (cell culture media)	 Case administratively closed on November 26, 2019, per related litigation in District of Massachusetts

Blockbuster Biologics: US Litigation Scorecard – Remicade (cont.)

Product (# of litigations)	Case Name	Case No. (Jurisdiction)	# of Asserted Patents	Types of Claims	Status
Remicade (5)	Janssen v. Celltrion	No. 17-11008 (D. Mass.) No. 18-2350 (Fed. Cir.) Lead appeal (No. 18-2321)	1	M (cell culture media)	 Judgment entered for defendants after court allowed motion for summary Judgment of noninfringement based on ensnarement Affirmed on appeal
	Janssen v. Samsung Bioepis	No. 17-3524-MCA-SCM (D.N.J.)	3	Μ	Janssen voluntarily dismissed its patent- infringement claimsSuit dismissed with prejudice

LEGISLATIVE AND REGULATORY UPDATES

Legislative and Regulatory Updates

- On May 25, 2022, Senator Tim Kaine (D-VA) introduced, with Senators Susan Collins (R-ME) and Maggie Hassan (D-NH), the Interchangeable Biologics Clarity Act
 - > Objective is to more efficiently usher drugs to the market by making key improvements to the FDA review process for interchangeable biosimilars.
- On May 27, 2022, the Senate Committee on Health, Education, Labor and Pensions (HELP) released the latest version of its FDA user-fee reauthorization bill
 - > Would allow for tentative interchangeable approvals and shared first interchangeable exclusivity for multiple first filers.

BIOSIMILAR APPROVALS AND LAUNCHES

Biosimilar Approvals and Launches Updates

> Two new biosimilars were approved:

- > May 2022: Fylnetra (pegfilgrastim-pbbk) approved as a biosimilar to Neulasta
- > April 2022: Alymsys (bevacizumab-maly) approved as a biosimilar to Avastin

US Biosimilar Approvals – 36 Total

Drug Name	Approval Date	Drug Name	Approval Date
Fylnetra (pegfilgrastim-pbbk)	May 2022	Nyvepria (pegfilgrastim-apgf)	June 2020
Alymsys (bevacizumab-maly)	April 2022	Avsola (infliximab-axxq)	December 2019
Releuko (filgrastim-ayow)	February 2022	Abrilada (adalimumab-afzb)	November 2019
Yusimry (adalimumab-aqvh)	December 2021	Ziextenzo (pegfilgrastim-bmez)	November 2019
Rezvoglar (insulin glargine-aglr)	December 2021	Hadlima (adalimumab-bwwd)	July 2019
Byooviz (ranibizumab-nuna)	September 2021	Ruxience (rituximab-pvvr)	July 2019
Semglee (insulin glargine-yfgn)	July 2021	Zirabev (bevacizumab-bvzr)	June 2019
Riabni (rituximab-arrx)	December 2020	Kanjinti (trastuzumab-anns)	June 2019
Hulio (adalimumab-fkjp)	July 2020	Eticovo (etanercept-ykro)	April 2019

US Biosimilar Approvals – 36 Total (cont.)

Drug Name	Approval Date	Drug Name	Approval Date
Trazimera (trastuzumab-qyyp)	March 2019	Ixifi (infliximab-qbtx)	December 2017
Ontruzant (trastuzumab-dttb)	January 2019	Ogivri (trastuzumab-dkst)	December 2017
Herzuma (trastuzumab-pkrb)	December 2018	Mvasi (bevacizumab-awwb)	September 2017
Truxima (rituximab-abbs)	November 2018	Cyltezo (adalimumab-adbm)	August 2017
Udenyca (pegfilgrastim-cbqv)	November 2018	Renflexis (infliximab-abda)	May 2017
Hyrimoz (adalimumab-adaz)	October 2018	Amjevita (adalimumab-atto)	September 2016
Nivestym (filgrastim-aafi)	July 2018	Erelzi (etanercept-szzs)	August 2016
Fulphila (pegfilgrastim-jmdb)	June 2018	Inflectra (infliximab-dyyb)	April 2016
Retacrit (epoetin alfa-epbx)	May 2018	Zarxio (filgrastim-sndz)	March 2015

US Biosimilar Approval Statistics



aBLA No.	Biosimilar Brand Name	Biosimilar Scientific Name	aBLA Holder	aBLA Submission Date	Date of Biosimilar License	US Biosimilar Launch Date	Pendency from Submission to Licensure	Pendency from Submission to Launch	Pendency from Licensure to Launch
aBLA 761024	Amjevita™	Adalimumab- atto	Amgen	Nov. 25, 2015	Sep. 23, 2016	NA	303 days	NA	NA
aBLA 761058	Cyltezo®	Adalimumab- abdm	Boehringer Ingelheim	Oct. 27, 2016	Aug. 25, 2017	NA	302 days	NA	NA
aBLA 761071	Hyrimoz™	Adalimumab- adaz	Sandoz	Oct. 30, 2017	Oct. 30, 2018	NA	365 days	NA	NA
aBLA 761059	Hadlima™	Adalimumab- bwwd	Samsung Bioepis	Jul. 23, 2018	Jul. 23, 2019	NA	365 days	NA	NA
aBLA 761118	Abrilada™	Adalimumab- afzb	Pfizer	Nov. 16, 2018	Dec. 31, 2019	NA	410 days	NA	NA
aBLA 761154	Hulio®	Adalimumab- fkjp	Mylan / Biocon	Jul. 12, 2019	Jul. 6, 2020	NA	360 days	NA	NA
aBLA 761216	Yusimry™	Adalimumab- aqvh	Coherus	Dec. 18, 2020	Dec. 17, 2021	NA	364 days	NA	NA
aBLA 761028	Mvasi™	Bevacizumab- awwb	Amgen	Nov. 14, 2016	Sep. 14, 2017	Jul. 19, 2019	304 days	977 days	673 days
aBLA 761099	Zirabev™	Bevacizumab- bvzr	Pfizer	Jun. 29, 2018	Jun. 27, 2019	Dec. 31, 2019	363 days	550 days	187 days
aBLA 761231	Alymsys®	Bevacizumab- maly	Amneal / mAbxience	Apr. 13, 2021	Apr. 13, 2022	NA	365 days	NA	NA

US Biosimilar Approval Statistics (cont.)



aBLA No.	Biosimilar Brand Name	Biosimilar Scientific Name	aBLA Holder	aBLA Submission Date	Date of Biosimilar License	US Biosimilar Launch Date	Pendency from Submission to Licensure	Pendency from Submission to Launch	Pendency from Licensure to Launch
aBLA 125545	Retacrit®	Epoetin Alfa-epbx	Hospira / Pfizer	Dec. 16, 2014	May 15, 2018	Nov. 12, 2018	1,246 days	1,427 days	181 days
aBLA 761042	Erelzi®	Etanercept- szzs	Sandoz	Jul. 30, 2015	Aug. 30, 2016	NA	397 days	NA	NA
aBLA 761066	Eticovo™	Etanercept- ykro	Samsung Bioepis	May 25, 2017	Apr. 25, 2019	NA	700 days	NA	NA
aBLA 125553	Zarxio®	Filgrastim-sndz	Sandoz	May 8, 2014	Mar. 6, 2015	Sep. 3, 2015	302 days	483 days	181 days
aBLA 761080	Nivestym™	Filgrastim-aafi	Pfizer	Sep. 21, 2017	Jul. 20, 2018	Oct. 1, 2018	272 days	375 days	103 days
aBLA 761082	Releuko™	Filgrastim- ayow	Kashiv	Jul. 8, 2017	Feb. 25, 2022	NA	1693 days	NA	NA
aBLA 125544	Inflectra®	Infliximab- dyyb	Celltrion / Pfizer	Aug, 8, 2014	Apr. 5, 2016	Nov. 28, 2016	606 days	843 days	237 days
aBLA 761054	Renflexis®	Infliximab- abda	Samsung Bioepis / Merck	Mar. 21, 2016	Apr. 21, 2017	Jul. 24, 2017	396 days	490 days	94 days



aBLA No.	Biosimilar Brand Name	Biosimilar Scientific Name	aBLA Holder	aBLA Submission Date	Date of Biosimilar License	US Biosimilar Launch Date	Pendency from Submission to Licensure	Pendency from Submission to Launch	Pendency from Licensure to Launch
aBLA 761072	Ixifi™	Infliximab- qbtx	Pfizer	Feb. 13, 2017	Dec. 13, 2017	NA	303 days	NA	NA
aBLA 761086	Avsola®	Infliximab- axxq	Amgen	Dec. 14, 2018	Dec. 6, 2019	Jul. 6, 2020	357 days	570 days	213 days
aBLA 761201	Semglee® (interchangeable)	Insulin Glargine-yfgn	Mylan / Biocon	Jul. 29, 2020	Jul. 28, 2021	Nov. 16, 2021	365 days	476 days	112 days
aBLA 761215	Rezvoglar®	Insulin Glargine-aglr	Eli Lilly	Dec. 17, 2020	Dec. 17, 2021	NA	365 days	NA	NA
aBLA 761075	Fulphila®	Pegfilgrastim- jmdb	Mylan / Biocon	Dec. 9, 2016	Jun. 4, 2018	Jul. 30, 2018	542 days	598 days	56 days
aBLA 761039	Udenyca™	Pegfilgrastim- cbqv	Coherus	Aug. 9, 2016	Nov. 2, 2018	Jan. 3, 2019	569 days	877 days	308 days
aBLA 761045	Ziextenzo®	Pegfilgrastim- bmez	Sandoz	Aug. 27, 2015	Nov. 5, 2019	Nov. 15, 2019	1,531 days	1,541 days	10 days



aBLA No.	Biosimilar Brand Name	Biosimilar Scientific Name	aBLA Holder	aBLA Submission Date	Date of Biosimilar License	US Biosimilar Launch Date	Pendency from Submission to Licensure	Pendency from Submission to Launch	Pendency from Licensure to Launch
aBLA 761111	Nyvepria™	Pegfilgrastim- apgf	Pfizer / Hospira	Jun. 10, 2019	Jun. 11, 2020	Jan. 1, 2021*	367 days	571 days	204 days
aBLA 761084	Fylnetra®	Pegfilgrastim- pbbk	Kashiv / Amneal	Aug. 11, 2020	May 26, 2022	NA	653 days	NA	NA
aBLA 761202	Byooviz™	Ranibizumab- nuna	Samsung Bioepis	Sep. 17, 2020	Sep. 20, 2021	Jul. 1, 2022	368 days	652 days	284 days
aBLA 761088	Truxima®	Rituximab- abbs	Celltrion / Teva	Apr. 28, 2017	Nov. 28, 2018	Nov. 11, 2019	579 days	927 days	348 days
aBLA 761103	Ruxience®	Rituximab- pvvr	Pfizer	Jul. 25, 2018	Jul. 23, 2019	Jan. 23, 2020	363 days	547 days	184 days
aBLA 761140	Riabni™	Rituximab-arrx	Amgen / Allergan	Dec. 19, 2019	Dec. 17, 2020	Jan. 12, 2021	364 days	390 days	26 days
aBLA 761074	Ogivri™	Trastuzumab- dkst	Mylan / Biocon	Nov. 3, 2016	Dec. 1, 2017	Dec. 2, 2019	393 days	1,124 days	731 days

*Estimated



aBLA No.	Biosimilar Brand Name	Biosimilar Scientific Name	aBLA Holder	aBLA Submission Date	Date of Biosimilar License	US Biosimilar Launch Date	Pendency from Submission to Licensure	Pendency from Submission to Launch	Pendency from Licensure to Launch
aBLA 761091	Herzuma®	Trastuzumab- pkrb	Celltrion / Teva	May 30, 2017	Dec. 14, 2018	Mar. 16, 2020	563 days	1,021 days	458 days
aBLA 761100	Ontruzant®	Trastuzumab- dttb	Samsung Bioepis / Merck	Oct. 20, 2017	Jan. 18. 2019	Apr. 15, 2020	455 days	908 days	453 days
aBLA 761081	Trazimera™	Trastuzumab- qyyp	Pfizer	Jun. 22, 2017	Mar. 11, 2019	Feb. 15, 2020	627 days	968 days	341 days
aBLA 761073	Kanjinti™	Trastuzumab- anns	Amgen / Allergan	Jul. 28, 2017	Jun. 13, 2019	Jul. 19, 2019	685 days	721 days	36 days
						Average:	515.6 days	774.4 days	246.4 days

Contacts



Christopher J. Betti, Ph.D. Chicago T: +1.312.324.1449 christopher.betti@morganlewis.com



Maria E. Doukas Chicago T: +1.312.324.1454 maria.doukas@morganlewis.com



Kelly A. Plummer, Ph.D. Chicago T: +1.312.324.1490 kelly.plummer@morganlewis.com

APPENDIX

Legend

Р	Petitioner					
РО	Patent Owner					
2-Consid.	Secondary Considerations raised by PO to support nonobviousness					
U	Use					
F	Formulation					
С	Composition					
м	Method					
FWD	Final Written Decision					
Pending	IPR has been instituted and is pending an FWD					
Institution Denied	PTAB has denied institution of IPR					
J/W	Joined with					
NA	Not Applicable					
Y/N	Yes/No					





> 22 IPRs filed challenging 14 different patents

AbbVie Patent	Challenger(s)	IPR No.	# of P/PO Experts	2-Consid.	Claim Type	Status
8,916,157	Amgen	2015-01514	1/0	Υ	F (20-150 mg)	Institution Denied
8,916,158	Amgen	2015-01517	1/0	Y	F (20-150 mg)	Institution Denied
8,889,135	1) Coherus	1) 2016-00172	1) 2/5	1) Y	1) U (RA)	1) FWD – Claims Invalid (Appealed)
	2) Boehringer Ingelheim	2) 2016-00408	2) 2/5	2) Y	2) U	2) FWD – Claims Invalid (Appealed)
	3) Boehringer Ingelheim	3) 2016-00409	3) 2/5	3) Y	3) U	3) FWD – Claims Invalid (Appealed)
9,017,680	Coherus	2016-00188	3/5	Y	U (RA)	FWD – Claims Invalid (Appealed)
9,073,987	Coherus	2016-00189	3/5	Y	U (RA)	FWD – Claims Invalid (Appealed)



> 22 IPRs filed challenging 14 different patents

AbbVie Patent	Challenger(s)	IPR No.	# of P/PO Experts	2-Consid.	Claim Type	Status
9,114,166	Coherus	2016-01018	2/0	Y	F (50 mg)	Institution Denied
9,085,619	Coherus	1) 2017-00822 2) 2017-00823 3) 2017-00826 4) 2017-00827 5) 2017-01008 6) 2017-01009	1) 1/0 2) 1/0 3) 2/NA 4) 2/NA 5) 2/0 6) 2/0	1) Y 2) N 3) Y 4) Y 5) Y 6) Y	F (Bufferless)	 1-2) Institution Denied 3-4) IPRs Dismissed April 11, 2017* 5-6) Institution Denied
9,067,992	Sandoz	2017-02106	1/1	Y	U (Psoriatic arthritis)	Terminated Due to Settlement
8,911,737	Sandoz	2017-01987	6/0	Y	U (Crohn's)	Institution Denied
8,974,790	Sandoz	2017-01988	6/0	Y	U (Ulcerative colitis)	Institution Denied
9,090,689	Sandoz	2017-02105	3/2	Y	U (Plaque psoriasis)	Terminated Due to Settlement

Morgan Lewis * IPRs 2017-01008 & 2017-01009 replaced IPRs 2017-00826 & 2017-00827

> 22 IPRs filed challenging 14 different patents

AbbVie Patent	Challenger(s)	IPR No.	# of P/PO Experts	2-Consid.	Claim Type	Status
8,802,100	Sandoz	2017-01823	1/0	Ν	F (45-150 mg)	Institution Denied
9,512,216	Sandoz	1) 2017-01824 2) 2018-00002	1) 2/0 2) 2/0	1) Y 2) Y	U (Plaque psoriasis)	 1) Institution Denied 2) Institution Denied
9,187,559	Sandoz	2018-00156	2/0	Y	U (IBD)	Institution Denied

1. A stable liquid aqueous pharmaceutical formulation comprising:

- a) a human IgG1 anti-human Tumor Necrosis Factor alpha (TNFa) antibody, or an antigen-binding portion thereof, at a concentration of 20 mg/ml to 150 mg/ml;
- b) a tonicity agent;
- c) a surfactant; and
- d) a buffer system having a pH of 4.0 to 8.0, wherein the antibody comprises the light chain variable region (LCVR) and the heavy chain variable region (HCVR) of D2E7.

Challenger(s)	IPR No.	Challenged Claims	Instituted Grounds	# of P/PO Experts	2-Consid.	Claim Type	Status
Amgen	2015-01514	1-8, 10-13, 15-30	None	1/0	Y	F	Institution Denied

1. A stable liquid aqueous pharmaceutical formulation comprising:

- a) a human IgG1 anti-human TNFa antibody, or an antigen-binding portion thereof, at a concentration of 20 mg/ml to 150 mg/ml;
- b) a tonicity agent;
- c) a surfactant; and
- d) a buffer system having a pH of 4.0 to 8.0, wherein the antibody comprises the LCVR and HCVR of D2E7.

Challenger(s)	IPR No.	Challenged Claims	Instituted Grounds	# of P/PO Experts	2-Consid.	Claim Type	Status
Amgen	2015-01517	1-4, 9-18, 20-30	None	1/0	Y	F	Institution Denied

1. A method for treating rheumatoid arthritis in a human subject by administering subcutaneously a total body dose of 40 mg of a human anti-TNFa antibody once every 13–15 days for a period sufficient to treat the rheumatoid arthritis, wherein the anti-TNFa antibody comprises an IgG1 heavy chain constant region; a variable light (V_L) chain region comprising a CDR1 having the amino acid sequence of SEQ ID NO:7, a CDR2 having the amino acid sequence of SEQ ID NO:5, and a CDR3 having the amino acid sequence of SEQ ID NO:8, a CDR2 having the amino acid sequence of SEQ ID NO:6, and a CDR3 having the amino acid sequence of SEQ ID NO:8, a CDR2 having the amino acid sequence of SEQ ID NO:6, and a CDR3 having the amino acid sequence of SEQ ID NO:8.

Challenger(s)	IPR No.	Challenged Claims	Instituted Grounds	# of P/PO Experts	2-Consid.	Claim Type	Status
Coherus	2016-00172	1-5	§ 103 for all claims	2/5	Y	U	FWD – Claims Invalid (Appealed)
Boehringer Ingelheim	2016-00408	1-5	§ 103 for all claims	2/5	Y	U	FWD – Claims Invalid (Appealed)
Boehringer Ingelheim	2016-00409	1-5	§ 103 for all claims	2/5	Y	U	FWD – Claims Invalid (Appealed)

- 1. A method of reducing signs and symptoms in a patient with moderately to severely active rheumatoid arthritis, comprising:
 - a) administering to said patient, in combination with methotrexate, a human anti-TNFa antibody;
 - b) wherein the human anti-TNFa antibody is administered subcutaneously in a total body dose of 40 mg once every 13–15 days; and
 - c) wherein the anti-TNFa antibody comprises an IgG1 heavy chain constant region; a V_L chain region comprising a CDR1 having the amino acid sequence of SEQ ID NO:7, a CDR2 having the amino acid sequence of SEQ ID NO:5, and a CDR3 having the amino acid sequence of SEQ ID NO:3; and a V_H chain region comprising a CDR1 having the amino acid sequence of SEQ ID NO:8, a CDR2 having the amino acid sequence of SEQ ID NO:8, a CDR2 having the amino acid sequence of SEQ ID NO:4.

Challenger(s)	IPR No.	Challenged Claims	Instituted Grounds	# of P/PO Experts	2-Consid.	Claim Type	Status
Coherus	2016-00188	1-4	§ 103 for all claims	3/5	Y	U	FWD – Claims Invalid (Appealed)

- 1. A method of reducing signs and symptoms in a patient with moderately to severely active rheumatoid arthritis, comprising:
 - a) administering to said patient a total body dose of 40 mg of a human anti-TNFa antibody;
 - b) wherein the dose is administered subcutaneously in a 40 mg dosage unit form once every 13–15 days; and
 - c) wherein the anti-TNFa antibody comprises an IgG1 heavy chain constant region; a V_L chain region comprising a CDR1 having the amino acid sequence of SEQ ID NO:7, a CDR2 having the amino acid sequence of SEQ ID NO:5, and a CDR3 having the amino acid sequence of SEQ ID NO:3; and a V_H chain region comprising a CDR1 having the amino acid sequence of SEQ ID NO:8, a CDR2 having the amino acid sequence of SEQ ID NO:8, a CDR2 having the amino acid sequence of SEQ ID NO:8, a CDR2 having the amino acid sequence of SEQ ID NO:8, a CDR2 having the amino acid sequence of SEQ ID NO:4.

Challenger(s)	IPR No.	Challenged Claims	Instituted Grounds	# of P/PO Experts	2-Consid.	Claim Type	Status
Coherus	2016-00189	1-2	§ 103 for all claims	3/5	Y	U	FWD – Claims Invalid (Appealed)

1. A stable liquid aqueous pharmaceutical formulation comprising a human anti-human TNFa IgG1 antibody at a concentration of 50 mg/ml, wherein the antibody comprises the LCVR and HCVR of D2E7, and a buffer system; wherein the formulation is isotonic, suitable for single-use subcutaneous injection, and has a pH of 4.0 to 8.0.

Challenger(s)	IPR No.	Challenged Claims	Instituted Grounds	# of P/PO Experts	2-Consid.	Claim Type	Status
Coherus	2016-01018	1-4, 6-10, 13-16, 23-26, 28	None	2/0	Y	F	Institution Denied

- **16.** An aqueous pharmaceutical formulation comprising:
 - a) an anti-TNFa antibody comprising an LCVR having a CDR3 domain comprising the amino acid sequence of SEQ ID NO:3, a CDR2 domain comprising the amino acid sequence of SEQ ID NO:5, and a CDR1 domain comprising the amino acid sequence of SEQ ID NO:7; and an HCVR having a CDR3 domain comprising the amino acid sequence of SEQ ID NO:4, a CDR2 domain comprising the amino acid sequence of SEQ ID NO:4, a CDR2 domain comprising the amino acid sequence of SEQ ID NO:4, a CDR2 domain comprising the amino acid sequence of SEQ ID NO:4, a CDR2 domain comprising the amino acid sequence of SEQ ID NO:4, a CDR2 domain comprising the amino acid sequence of SEQ ID NO:4, a CDR2 domain comprising the amino acid sequence of SEQ ID NO:6, and a CDR1 domain comprising the amino acid sequence of SEQ ID NO:8, wherein the concentration of the antibody is 50 mg/ml to 200 mg/ml; and
 - b) water; wherein the formulation does not comprise a buffering system.

Challenger(s)	IPR No.	Challenged Claims	Instituted Grounds	# of P/PO Experts	2-Consid.	Claim Type	Status
Coherus	2017-00822	16-19, 24-30	NA	1/0	Y	F	Institution Denied
Coherus	2017-00823	16-19, 24-30	NA	1/0	Ν	F	Institution Denied

- **16.** An aqueous pharmaceutical formulation comprising:
 - a) an anti-TNFa antibody comprising an LCVR having a CDR3 domain comprising the amino acid sequence of SEQ ID NO:3, a CDR2 domain comprising the amino acid sequence of SEQ ID NO:5, and a CDR1 domain comprising the amino acid sequence of SEQ ID NO:7; and an HCVR having a CDR3 domain comprising the amino acid sequence of SEQ ID NO:4, a CDR2 domain comprising the amino acid sequence of SEQ ID NO:4, a CDR2 domain comprising the amino acid sequence of SEQ ID NO:4, a CDR2 domain comprising the amino acid sequence of SEQ ID NO:4, a CDR2 domain comprising the amino acid sequence of SEQ ID NO:6, and a CDR1 domain comprising the amino acid sequence of SEQ ID NO:8, wherein the concentration of the antibody is 50 mg/ml to 200 mg/ml; and
 - b) water; wherein the formulation does not comprise a buffering system.

Challenger(s)	IPR No.	Challenged Claims	Instituted Grounds	# of P/PO Experts	2-Consid.	Claim Type	Status
Coherus	2017-00826	16-19, 24-30	NA	2/NA	Y	F	Dismissed
Coherus	2017-00827	16-19, 24-30	NA	2/NA	Y	F	Dismissed
Coherus	2017-01008	16-19, 24-30	NA	2/0	Y	F	Institution Denied
Coherus	2017-01009	16-19, 24-30	NA	2/0	Y	F	Institution Denied

 A method of treatment of moderate to severe active psoriatic arthritis in adult patients, wherein each said patient has ≥3 swollen and ≥3 tender joints prior to the treatment and has failed NSAID therapy, comprising administering subcutaneously to each said patient 40 mg of adalimumab every other week, wherein 23% of said patients achieve 70% reduction in American College of Rheumatology (ACR) score at week 24 of the treatment.

Challenger(s)	IPR No.	Challenged Claims	Instituted Grounds	# of P/PO Experts	2-Consid.	Claim Type	Status
Sandoz	2017-02106	1, 2, 5-7	§ 102 for claims 1, 5, 6; § 103 for all claims	1/1	Y	U	Terminated

1. A method for treating Crohn's disease in a human subject by administering subcutaneously a total body dose of 40 mg of a human anti-TNFa antibody once every 13–15 days for a period sufficient to treat Crohn's disease, wherein the anti-TNFa antibody comprises an IgG1 heavy chain constant region; a V_L chain region comprising a CDR1 having the amino acid sequence of SEQ ID NO:7, a CDR2 having the amino acid sequence of SEQ ID NO:5, and a CDR3 having the amino acid sequence of SEQ ID NO:3; and a V_H chain region comprising a CDR1 having the amino acid sequence of SEQ ID NO:8, a CDR2 having the amino acid sequence of SEQ ID NO:6, and a CDR3 having the amino acid sequence of SEQ ID NO:8, a CDR2 having the amino acid sequence of SEQ ID NO:6, and a CDR3 having the amino acid sequence of SEQ ID NO:4.

Challenger(s)	IPR No.	Challenged Claims	Instituted Grounds	# of P/PO Experts	2-Consid.	Claim Type	Status
Sandoz	2017-01987	1-6	NA	6/0	Y	U	Institution Denied

1. A method for treating ulcerative colitis in a human subject by administering subcutaneously a total body dose of 40 mg of a human anti-TNFa antibody once every 13–15 days for a period sufficient to treat the ulcerative colitis, wherein the anti-TNFa antibody comprises an IgG1 heavy chain constant region; a V_L chain region comprising a CDR1 having the amino acid sequence of SEQ ID NO:7, a CDR2 having the amino acid sequence of SEQ ID NO:5, and a CDR3 having the amino acid sequence of SEQ ID NO:3; and a V_H chain region comprising a CDR1 having the amino acid sequence of SEQ ID NO:8, a CDR2 having the amino acid sequence of SEQ ID NO:6, and a CDR3 having the amino acid sequence of SEQ ID NO:8, a CDR2 having the amino acid sequence of SEQ ID NO:6, and a CDR3 having the amino acid sequence of SEQ ID NO:4.

Challenger(s)	IPR No.	Challenged Claims	Instituted Grounds	# of P/PO Experts	2-Consid.	Claim Type	Status
Sandoz	2017-01988	1-6	NA	6/0	Y	U	Institution Denied

1. A method of administering adalimumab for treatment of moderate to severe chronic plaque psoriasis by filling adalimumab into vessels and administering subcutaneously 40 mg of said adalimumab every other week.

Challenger(s)	IPR No.	Challenged Claims	Instituted Grounds	# of P/PO Experts	2-Consid.	Claim Type	Status
Sandoz	2017-02105	1, 4, 7, 10, 13, 16, 19	§ 103 for all claims	3/2	Y	U	Terminated

1. A stable liquid aqueous pharmaceutical formulation comprising:

- a) a human IgG1 anti-human TNFa antibody, or an antigen-binding portion thereof, at a concentration of 45 mg/ml to 150 mg/ml;
- b) a polyol;
- c) a polysorbate at a concentration of 0.1 mg/ml to 10 mg/ml; and
- d) a buffer system having a pH of 4.5 to 7.0, wherein the antibody comprises the LCVR and HCVR of D2E7.

Challenger(s)	IPR No.	Challenged Claims	Instituted Grounds	# of P/PO Experts	2-Consid.	Claim Type	Status
Sandoz	2017-01823	1-29	NA	1/0	Ν	F	Institution Denied

1. A method for treating moderate to severe chronic plaque psoriasis by administering subcutaneously to an adult patient an initial dose of 80 mg of adalimumab, followed by 40 mg of adalimumab every other week, starting one week after said first dosing, wherein the patient achieves at least Psoriasis Area and Severity Index (PASI) 75 response at week 12 of the treatment.

Challenger(s)	IPR No.	Challenged Claims	Instituted Grounds	# of P/PO Experts	2-Consid.	Claim Type	Status
Sandoz	2017-01824	1-16	NA	2/0	Y	U	Institution Denied
Sandoz	2018-00002	1-16	NA	2/0	Y	U	Institution Denied

- 1. A multiple-variable dose method for treating idiopathic inflammatory bowel disease in a human subject in need thereof, comprising administering subcutaneously to the human subject:
 - a) a first dose of 160 mg of adalimumab administered to the human subject within a day; and
 - a second dose of 80 mg of adalimumab administered to the human subject within a day, wherein the second dose is administered two weeks following administration of the first dose.

Challenger(s)	IPR No.	Challenged Claims	Instituted Grounds	# of P/PO Experts	2-Consid.	Claim Type	Status
Sandoz	2018-00156	1-30	NA	2/0	Y	U	Institution Denied



> 27 IPRs filed challenging 10 different patents

Genentech/ Biogen Patent	Challenger(s)	IPR No.	# of P/PO Experts	2-Consid.	Claim Type	Status
7,820,161	1) BI	1) 2015-00415	1) 1/0	1) Y	1) U (RA)	1) Petitioner's adverse
	2) Celltrion	2) 2015-01744	2) 1/0	2) Y	2) U	judgment 2) Dismissed
	3) Celltrion 4) Pfizer	3) 2016-01614 4) 2017-01115	3) 2/1 4) 3/NA	3) Y 4) Y	3) U 4) U	 3) FWD – Claims Valid 4) FWD – Claims Valid (J/W '614)
7,976,838	1) BI	1) 2015-00417	1) 1/0	1) Y	1) U (RA)	1) Petitioner's adverse judgment
	2) Celltrion	2) 2015-01733	2) 1/0	2) Y	2) U	2) Dismissed
	3) Celltrion	3) 2016-01667	3) 2/0	3) Y	3) U	3) Institution Denied
	4) Pfizer	4) 2017-01923	4) 3/1	4) Y	4) U	4) Terminated – Settled
	5) Sandoz 6) Sandoz 7) Celltrion	5) 2017-02042 6) 2017-02036 7) 2018-01019	5) 2/0 6) 2/0 7) 3/0	5) Y 6) Y 7) Y	5) U 6) U 7) U	 5) Institution Denied 6) Institution Denied 7) Terminated – Settled (J/W 2017-01923)

> 27 IPRs filed challenging 10 different patents

Genentech/ Biogen Patent	Challenger(s)	IPR No.	# of P/PO Experts	2-Consid.	Claim Type	Status
8,329,172	1) BI	1) 2015-00418	1) 1/0	1) Y	1) U (lymphoma)	1) Institution Denied
	2) Celltrion	2) 2017-01093	2) 2/0	2) Y	2) U	2) Institution Denied
	3) Pfizer	3) 2017-01166	3) 2/0	3) Y	3) U	3) Institution Denied
	4) Pfizer	4) 2018-00285	4) 2/1	4) Y	4) U	4) Terminated – Settled
8,557,244	1) Celltrion	1) 2017-01094	1) 2/0	1) Y	1) U (lymphoma)	1) Institution Denied (Request for Rehearing Denied)
	2) Pfizer	2) 2017-01167	2) 2/0	2) Y	2) U	2) Institution Denied
9,296,821	1) Celltrion	1) 2017-01095	1) 2/0	1) Y	1) U (lymphoma)	1) FWD – Claims Invalid
	2) Pfizer	2) 2018-00186	2) 2/1	2) Y	2) U	2) Terminated

> 27 IPRs filed challenging 10 different patents

Genentech/ Biogen Patent	Challenger(s)	IPR No.	# of P/PO Experts	2-Consid.	Claim Type	Status
7,682,612	1) Celltrion	1) 2017-01227	1) 1/0	1) Y	1) U (leukemia)	1) Institution Denied
	2) Celltrion	2) 2017-01230	2) 1/0	2) Y	2) U	2) Institution Denied
	3) Pfizer	3) 2017-02126	3) 2/0	3) Y	3) U	3) Institution Denied
8,206,711	1) Celltrion	1) 2017-01229	1) 1/0	1) Y	1) U (leukemia)	1) Institution Denied
	2) Pfizer	2) 2017-02127	2) 2/0	2) Y	2) U	2) Institution Denied
8,821,873	Pfizer	2017-01168	2/1	Y	U (lymphoma)	FWD – Claims Invalid
8,545,843	Pfizer	2018-00086	2/0	Y	U (vasculitis)	Institution Denied
9,504,744	Pfizer	2018-00231	2/0	Υ	U (lymphoma)	Terminated

- 1. A method of treating rheumatoid arthritis in a human by administering:
 - a) more than one intravenous dose of a therapeutically effective amount of rituximab; and
 - b) methotrexate.

Challenger(s)	IPR No.	Challenged Claims	Instituted Grounds	# of P/PO Experts	2-Consid.	Claim Type	Status
Boehringer Ingelheim	2015-00415	1-12	§ 103 for claims 1, 2, 5, 6, 9, 10	1/0	Y	U	Adverse Judgment
Celltrion	2015-01744	1, 2, 5, 6, 9, 10	None	1/0	Y	U	Dismissed

- 1. A method of treating rheumatoid arthritis in a human by administering:
 - a) more than one intravenous dose of a therapeutically effective amount of rituximab; and
 - b) methotrexate.

Challenger(s)	IPR No.	Challenged Claims	Instituted Grounds	# of P/PO Experts	2-Consid.	Claim Type	Status
Celltrion	2016-01614	1-12	§ 103 for claims 1-3, 5-7, 9-11	2/1	Y	U	FWD – Claims Valid Celltrion's appeal dismissed as part of litigation settlement (Case No. 18-574-RMB- KMW (D.N.J.))
Pfizer	2017-01115	1-12	§ 103	3/NA	Y	U	FWD – Claims Valid (J/W '614)

1. A method of treating rheumatoid arthritis in a human patient who experiences an inadequate response to a TNFa-inhibitor by administering an antibody that binds to CD20, wherein the antibody is administered as two intravenous doses of 1,000 mg.

Challenger(s)	IPR No.	Challenged Claims	Instituted Grounds	# of P/PO Experts	2-Consid.	Claim Type	Status
Boehringer Ingelheim	2015-00417	1-14	§ 103 for all claims	1/0	Y	U	Adverse Judgment
Celltrion	2015-01733	1-14	NA	1/0	Y	U	Dismissed
Celltrion	2016-01667	1-14	NA	2/0	Y	U	Institution Denied
Pfizer	2017-01923	1-14	§ 103 for all claims	3/1	Y	U	Terminated – Settled

1. A method of treating rheumatoid arthritis in a human patient who experiences an inadequate response to a TNFa-inhibitor by administering an antibody that binds to CD20, wherein the antibody is administered as two intravenous doses of 1,000 mg.

Challenger(s)	IPR No.	Challenged Claims	Instituted Grounds	# of P/PO Experts	2-Consid.	Claim Type	Status
Sandoz	2017-02036	1-14	NA	2/0	Y	U	Institution Denied
Sandoz	2017-02042	1-14	NA	2/0	Y	U	Institution Denied
Celltrion	2018-01019	1-14	§ 103 for all claims	3/0	Y	U	Terminated – Settled (J/W 2017-01923)

 A method of treating low-grade, B-cell non-Hodgkin's lymphoma (NHL) in a human patient by administering chemotherapy consisting of cyclophosphamide, vincristine, and prednisone (CVP therapy) to which the patient responds, followed by rituximab maintenance therapy, wherein the maintenance therapy comprises four weekly administrations of rituximab at a dose of 375 mg/m² every six months, and wherein the maintenance therapy is provided for two years.

Challenger(s)	IPR No.	Challenged Claims	Instituted Grounds	# of P/PO Experts	2-Consid.	Claim Type	Status
Boehringer Ingelheim	2015-00418	1	NA	1/0	Y	U	Institution Denied
Celltrion	2017-01093	1	NA	2/0	Y	U	Institution Denied
Pfizer	2017-01166	1	NA	2/0	Y	U	Institution Denied
Pfizer	2018-00285	1	§ 103	2/1	Y	U	Terminated – Settled

1. A method of treating a patient with diffuse, large-cell lymphoma by administering an unlabeled chimeric anti-CD20 antibody and CHOP (cyclophosphamide, hydroxydaunorubicin/doxorubicin, vincristine, and prednisone/prednisolone) chemotherapy to the patient, wherein the patient is >60 years old and has bulky disease (tumor >10 cm in diameter).

Challenger(s)	IPR No.	Challenged Claims	Instituted Grounds	# of P/PO Experts	2-Consid.	Claim Type	Status
Celltrion	2017-01094	1-2	NA	2/0	Y	U	Institution Denied (Request for Rehearing Denied)
Pfizer	2017-01167	1-2	NA	2/0	Y	U	Institution Denied

1. A method for treating low-grade or follicular NHL by administering to a patient a therapeutically effective amount of rituximab during a chemotherapeutic regimen, wherein the chemotherapeutic regimen consists of CVP therapy, wherein the method comprises administering 375 mg/m² of rituximab, and wherein the method provides a beneficial synergistic effect in the patient.

Challenger(s)	IPR No.	Challenged Claims	Instituted Grounds	# of P/PO Experts	2-Consid.	Claim Type	Status
Celltrion	2017-01095	1-6	§ 102 for all claims; § 103 for all claims	2/0	Y	U	FWD – Claims Invalid
Pfizer	2018-00186	1-6	§ 102 for claims 4-6; § 103 for all claims	2/1	Y	U	Terminated

1. A method of treating chronic lymphocytic leukemia (CLL) in a human patient by administering an anti-CD20 antibody in an amount effective to treat the CLL, wherein the method does not include treatment with a radiolabeled anti-CD20 antibody.

Challenger(s)	IPR No.	Challenged Claims	Instituted Grounds	# of P/PO Experts	2-Consid.	Claim Type	Status
Celltrion	2017-01227	23-57	NA	1/0	Y	U	Institution Denied
Celltrion	2017-01230	1-22, 58-60	NA	1/0	Y	U	Institution Denied
Pfizer	2017-02126	1-13, 15-35, 37-60	NA	2/0	Y	U	Institution Denied

1. A method of treating CLL in a human patient by administering rituximab in an amount effective to treat the CLL, wherein the rituximab is administered to the patient at a dosage of 500 mg/m².

Challenger(s)	IPR No.	Challenged Claims	Instituted Grounds	# of P/PO Experts	2-Consid.	Claim Type	Status
Celltrion	2017-01229	1-9	NA	1/0	Y	U	Institution Denied
Pfizer	2017-02127	1-9	NA	2/0	Y	U	Institution Denied

1. A method of treating a patient with diffuse, large-cell lymphoma by administering anti-CD20 antibody and chemotherapy, wherein the patient is >60 years old, wherein the chemotherapy comprises CHOP, and wherein the anti-CD20 antibody is administered in combination with a stem cell transplantation regimen.

Challenger(s)	IPR No.	Challenged Claims	Instituted Grounds	# of P/PO Experts	2-Consid.	Claim Type	Status
Pfizer	2017-01168	1-5	§ 103	2/1	Y	U	FWD – Claims Invalid

1. A method of treating vasculitis in a human who does not have rheumatoid arthritis or cancer comprising administering to the human a therapeutically effective amount of rituximab, wherein the administration of the rituximab consists of intravenous administration.

Challenger(s)	IPR No.	Challenged Claims	Instituted Grounds	# of P/PO Experts	2-Consid.	Claim Type	Status
Pfizer	2018-00086	1-12	NA	2/0	Y	U	Institution Denied

1. A method of treating a >60-year-old diffuse, large-cell lymphoma patient comprising administering anti-CD20 antibody and CHOP chemotherapy to the patient, wherein the anti-CD20 antibody is administered to the patient in combination with a transplantation regimen.

Challenger(s)	IPR No.	Challenged Claims	Instituted Grounds	# of P/PO Experts	2-Consid.	Claim Type	Status
Pfizer	2018-00231	1-16	NA	2/0	Y	U	Terminated

HERCEPTIN

Herceptin

> 36 IPRs filed challenging 12 different patents

Genentech Patent	Challenger(s)	IPR No.	# P/PO Experts	2-Consid.	Claim Type	Status
8,337,856 (Kadcyla)	Phigenix	2014-00676	1/4	Y	С	FWD – Claims Valid
7,575,748	Phigenix	2014-00842	1/0	Υ	U	Institution Denied
6,407,213	 Mylan Mylan Celltrion Celltrion 	1) 2016-01693 2) 2016-01694 3) 2017-01373 4) 2017-01374	1) 2/0 2) 2/0 3) 2/4 4) 2/4	1) Y 2) Y 3) Y 4) Y	1) C 2) C 3) C 4) C	 Terminated (Settled) Terminated (Settled) FWD – Claims Invalid (some) FWD – Claims Invalid (some)
	5) Pfizer	5) 2017-01488	5) 2/1	5) Y	5) C	5) FWD – Claims Invalid (some)
	6) Pfizer	6) 2017-01489	6) 2/1	6) Y	6) C	6) FWD – Claims Invalid (some)
	7) Boehringer Ingelheim8) Boehringer Ingelheim9) Samsung Bioepis10) Samsung Bioepis	7) 2017-02032 8) 2017-02031 9) 2017-02139 10) 2017-02140	7) 1/0 8) 1/0 9) 4/NA 10) 4/NA	7) Y 8) Y 9) Y 10) Y	7) C 8) C 9) C 10) C	 7) Adverse Judgment 8) Adverse Judgment 9) FWD - Claims Invalid (some) (J/W '488) 10) FWD - Claims Invalid (some) (J/W '489)

> 36 IPRs filed challenging 12 different patents

Genentech Patent	Challenger(s)	IPR No.	# of P/PO Experts	2-Consid.	Claim Type	Status
7,807,799	Hospira	2016-01837	1/2	Y	М	FWD – Claims Invalid (Appealed)
7,846,441	1) Hospira	1) 2017-00731	1) 4/2	1) Y	1) U	1) FWD – Claims Invalid (Appealed)
	2) Celltrion	2) 2017-01121	2) 3/2	2) Y	2) U	2) FWD – Claims Invalid (Appealed)
	3) Pfizer	3) 2017-02063	3) 1/NA	3) Y	3) U	3) FWD – Claims Invalid (J/W '121)
	4) Pfizer	4) 2018-00016	4) 1/1	4) Y	4) U	4) Institution Denied
	5) Samsung Bioepis	5) 2018-00192	5) 2/0	5) Y	5) U	5) Institution Denied
6,627,196	1) Hospira	1) 2017-00804	1) 2	1) Y	1) U	1) FWD – Claims Valid (Appealed)
	2) Samsung Bioepis	2) 2017-01958	2) 3/NA	2) Y	2) U	2) FWD – Claims Valid (J/W '804)
	3) Celltrion	3) 2017-01139	3) 1/2	3) Y	3) U	3) FWD – Claims Valid (Appealed)

> 36 IPRs filed challenging 12 different patents

Genentech Patent	Challenger(s)	IPR No.	# of P/PO Experts	2-Consid.	Claim Type	Status
7,371,379	1) Hospira	1) 2017-00805	1) 2	1) Y	1) U	1) FWD – Claims Valid (Appealed)
	2) Samsung Bioepis	2) 2017-01959	2) 2/NA	2) Y	2) U	2) FWD – Claims Valid (J/W '805)
	3) Celltrion	3) 2017-01140	3) 1/0	3) Y	3) U	3) FWD – Claims Valid (Appealed)
8,591,897	 1) Pfizer 2) Pfizer 3) Celltrion 	1) 2017-01726 2) 2017-01727 3) 2017-00959	1) 3/NA 2) 3/NA 3) 1/NA	1) Y 2) Y 3) Y	1) U 2) U 3) U	 1) Institution Denied 2) Institution Denied 3) Adverse Judgment
6,339,142	1) Pfizer 2) Pfizer	1) 2017-02019 2) 2018-00330	1) 2/3 2) 3/0	1) Y 2) Y	1) C 2) C	 1) Terminated 2) Institution Denied
9,249,218	1) Pfizer 2) Pfizer	1) 2017-02020 2) 2018-00331	1) 2/3 2) 1/0	1) Y 2) Y	1) C 2) C	 1) Terminated 2) Institution Denied

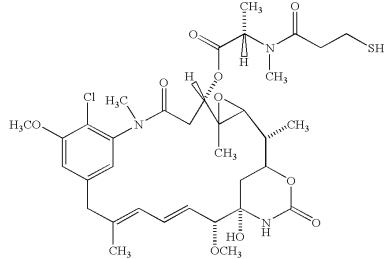
> 36 IPRs filed challenging 12 different patents

Genentech Patent	Challenger(s)	IPR No.	# of P/PO Experts	2-Consid.	Claim Type	Status
7,892,549	 Hospira Hospira Celltrion Samsung Bioepis 	 2017-00737 2017-00739 2017-01122 2017-01960 	1) 1/2 2) 1/0 3) 1/2 4) 2/NA	1) Y 2) N 3) Y 4) Y	1) U 2) U 3) U 4) U	 FWD – Claims Invalid (Appealed) Institution Denied FWD – Claims Invalid (Appealed) FWD – Claims Invalid (J/W '737)
8,314,225* *Also being asserted regarding Rituxan and Avastin	Pfizer	2018-01219	1/0	Y	C	Terminated After Institution (Settled)

1. An immunoconjugate comprising an anti-ErbB2 antibody conjugated to a maytansinoid, wherein the antibody is huMAb4D5-8.

Challenger(s)	IPR No.	Challenged Claims	Instituted Grounds	# of P/PO Experts	2-Consid.	Claim Type	Status
Phigenix	2014-00676	1-8	§ 103 for all claims	1/4	Y	С	FWD – Claims Valid

1. A method for the treatment of a tumor in a mammal, comprising the steps of: (i) identifying said tumor as being characterized by overexpression of an ErbB2 receptor and as being a tumor that does not respond, or responds poorly, to treatment with an anti-ErbB antibody; and (ii) intravenously administering to the mammal a therapeutically effective amount of a conjugate of a humanized antibody huMab 4D5-8 covalently linked via a thioether linking group with a maytansinoid DM1 having the structure at a dose of between about 0.2 mg/kg and about 10 mg/kg (antibody-maytansinoid conjugate weight/body weight) and at a frequency of dosing selected from the group of dosing frequencies consisting of bolus, less than about one time per week, one time per week, two times per week, more than two times per week, and continuous infusion, whereby said tumor, characterized by overexpression of an ErbB2 receptor and that does not respond, or responds poorly, to treatment with an anti-ErbB antibody, is treated.



Challenger(s)	IPR No.	Challenged Claims	Instituted Grounds	# of P/PO Experts	2-Consid.	Claim Type	Status
Phigenix	2014-00842	1-20, 25-27	NA	1/0	Y	U	Institution Denied

1. A humanized antibody variable domain comprising non-human Complementarity Determining Region (CDR) amino acid residues that bind an antigen incorporated into a human antibody variable domain, and further comprising a Framework Region (FR) amino acid substitution at a site selected from the group consisting of 4L, 38L, 43L, 44L, 58L, 62L, 65L, 66L, 67L, 68L, 69L, 73L, 85L, 98L, 2H, 4H, 36H, 39H, 43H, 45H, 69H, 70H, 74H, and 92H, utilizing the numbering system set forth in Kabat.

Challenger(s)	IPR No.	Challenged Claims	Instituted Grounds	# of P/PO Experts	2-Consid.	Claim Type	Status
Mylan	2016-01693	1-2, 4, 12, 25, 29-31, 33, 42, 60, 62-67, 69, 71-81	NA	2/0	Y	С	Settled
Mylan	2016-01694	1-2, 4, 12, 25, 29-31, 33, 42, 60, 62-67, 69, 71-81	NA	2/0	Y	С	Settled
Celltrion	2017-01373	1-2, 4, 12, 25, 29-31, 33, 42, 60, 62-67, 69, 71-81	§ 103 for all claims	2/4	Y	С	FWD – Claims Invalid (1-2, 4, 12, 25, 29-30, 31, 33, 42, 60, 62-64, 66-67, 69, 71, 73-74, 78, 80, 81)
Celltrion	2017-01374	1-2, 4, 12, 25, 29-31, 33, 42, 60, 62-67, 69, 71-81	 § 102 for claims 1,-2, 4, 25, 29, 62-64, 66, 67, 71-72, 75-76, 80-81; § 103 for claims 1-2, 4, 12, 25, 29-30, 31, 33, 42, 60, 62-67, 69, 71-81 	2/4	Y	С	FWD – Claims Invalid (1-2, 4, 25, 29, 30-31, 33, 62-64, 66- 67, 69, 72, 78, 80, 81)

1. A humanized antibody variable domain comprising non-human CDR amino acid residues that bind an antigen incorporated into a human antibody variable domain, and further comprising an FR amino acid substitution at a site selected from the group consisting of 4L, 38L, 43L, 44L, 58L, 62L, 65L, 66L, 67L, 68L, 69L, 73L, 85L, 98L, 2H, 4H, 36H, 39H, 43H, 45H, 69H, 70H, 74H, and 92H, utilizing the numbering system set forth in Kabat.

Challenger(s)	IPR No.	Challenged Claims	Instituted Grounds	# of P/PO Experts	2-Consid.	Claim Type	Status
Pfizer	2017-01488	1-2, 4, 12, 25, 29-31, 33, 42, 60, 62-67, 69, 71-81	§ 102 for claims 1-2, 4, 25, 29, 62-64, 66-67, 71- 72, 75-76, 80-81; § 103 for claims 1-2, 4, 12, 25, 29-31, 33, 42, 60, 62-67, 69, 71-81	2/1	Y	C	FWD – Claims Invalid (1-2, 4, 25, 29-31, 33, 62-64, 66-67, 69, 72, 78, 80-81)
Pfizer	2017-01489	1-2, 4, 12, 25, 29, 62-67, 69, 71-81	§ 103 for all claims	2/1	Y	С	FWD – Claims Invalid (1-2, 4, 12, 25, 29-31, 33, 42, 60, 62- 64, 66-67, 69, 71, 73-74, 78, 80-81)
Boehringer Ingelheim	2017-02032	1-2, 4, 25, 29, 62-64, 66-67, 71-73, 75-78, 80-81	§ 102 for claims 1-2, 4, 25, 62-64, 66-67, 69, 71, 73, 75, 78, 80-81; § 103 for claims 1-2, 4, 25, 29, 62-64, 66-67, 69, 71-73, 75-78, 80-81	1/0	Y	C	Adverse Judgment



1. A humanized antibody variable domain comprising non-human CDR amino acid residues that bind an antigen incorporated into a human antibody variable domain, and further comprising an FR amino acid substitution at a site selected from the group consisting of 4L, 38L, 43L, 44L, 58L, 62L, 65L, 66L, 67L, 68L, 69L, 73L, 85L, 98L, 2H, 4H, 36H, 39H, 43H, 45H, 69H, 70H, 74H, and 92H, utilizing the numbering system set forth in Kabat.

Challenger(s)	IPR No.	Challenged Claims	Instituted Grounds	# of P/PO Experts	2-Consid.	Claim Type	Status
Boehringer Ingelheim	2017-02031	1-2, 4, 25, 29, 62-64, 66-67, 69, 71, 75-76, 78, 80-81	§ 102 for claim 63; § 103 for claims 1-2, 4, 25, 29, 62, 64, 66, 69, 71, 73, 75-78, 80-81	1/0	Y	С	Adverse Judgment
Samsung Bioepis	2017-02139	1-2, 4, 12, 25, 29, 62-64, 66-67, 69, 71- 72, 75-76, 80-81	§ 102 for claims 1-2, 4, 25, 29, 62-64, 66-67, 71-72, 75-76, 80-81; § 103 for claims 1-2, 4, 12, 25, 29, 30, 31, 33, 42, 60, 62-67, 69, 71-81	4/NA	Y	С	FWD – Claims Invalid (1-2, 4, 25, 29, 30-31, 33, 62-64, 66- 67, 69, 72, 78, 80-81) (J/W '488)
Samsung Bioepis	2017-02140	1-2, 4, 12, 25, 29, 62-67, 69, 71-81	NA	4/NA	Y	С	FWD – Claims Invalid (1-2, 4, 12, 25, 29, 30-31, 33, 42, 60, 62-64, 66-67, 69, 71, 73-74, 78, 80-81) (J/W '489)



1. A method of purifying a protein that comprises a CH2/CH3 region by subjecting a composition of said protein to protein A affinity chromatography at a temperature in the range from about 10°C to about 18°C.

Challenger(s)	IPR No.	Challenged Claims	Instituted Grounds	# of P/PO Experts	2-Consid.	Claim Type	Status
Hospira	2016-01837	1-3, 5-11	§ 102 for claims 1, 2, 5; § 103 for claims 1-3, 5-11	1/2	Y	Μ	FWD – Claims Invalid Affirmed on Appeal



Herceptin

Representative Claim

1. A method for the treatment of a human patient with a malignant progressing tumor or cancer characterized by an overexpression of an ErbB2 receptor by administering a combination of an intact antibody that binds to epitope 4D5 within the ErbB2 extracellular domain sequence and a taxoid, in the absence of anthracycline derivative, to the human patient in an amount effective to extend the time to disease progression in said human patient, without increase in overall severe adverse events.

Challenger(s)	IPR No.	Challenged Claims	Instituted Grounds	# of P/PO Experts	2-Consid.	Claim Type	Status
Hospira	2017-00731	1-14	§ 103	4/2	Y	U	FWD – Claims Invalid (Appealed)
Celltrion	2017-01121	1-14	§ 103	3/2	Y	U	FWD – Claims Invalid (Appealed)
Pfizer	1) 2017-02063	1) 1-14	1) § 103	1/NA	1) Y	1) U	1) FWD – Claims Invalid (J/W '121)
	2) 2018-00016	2) 1-14	2) NA	1/1	2) Y	2) U	2) Institution Denied
Samsung Bioepis	2018-00192	1-14	NA	2/0	Y	U	Institution Denied

1. A method for the treatment of a human patient with breast cancer that overexpresses an ErbB2 receptor, comprising administering a combination of an antibody that binds ErbB2, a taxoid, and a further growth inhibitory agent to the human patient in an amount effective to extend the time to disease progression in the human patient, wherein the antibody binds to epitope 4D5 within the ErbB2 extracellular domain sequence.

Challenger(s)	IPR No.	Challenged Claims	Instituted Grounds	# of P/PO Experts	2-Consid.	Claim Type	Status
Hospira	2017-00737	1-17	§ 103	1/2	Y	U	FWD – Claims Invalid (Appealed) Denied PO's Motion to Amend
Hospira	2017-00739	1-11, 14-17	NA	1/0	Ν	U	Institution Denied



1. A method for the treatment of a human patient with breast cancer that overexpresses an ErbB2 receptor, comprising administering a combination of an antibody that binds ErbB2, a taxoid, and a further growth inhibitory agent to the human patient in an amount effective to extend the time to disease progression in the human patient, wherein the antibody binds to epitope 4D5 within the ErbB2 extracellular domain sequence.

Challenger(s)	IPR No.	Challenged Claims	Instituted Grounds	# of P/PO Experts	2-Consid.	Claim Type	Status
Celltrion	2017-01122	1-11, 14-17	§ 103	1/2	Y	U	FWD – Claims Invalid (Appealed)
Samsung Bioepis	2017-01960	1-17	§ 103	2/NA	Y	U	FWD – Claims Invalid (J/W '737)



- 1. A method for the treatment of a human patient diagnosed with cancer characterized by an expression of an ErbB2 receptor by administering an effective amount of an anti-ErbB2 antibody to the human patient, giving:
 - a) an initial dose of at least approximately 5 mg/kg of the anti-ErbB2 antibody; and
 - b) a plurality of subsequent doses of the antibody in an amount that is approximately the same or less than the initial dose, wherein the subsequent doses are separated in time from each other by at least two weeks.

Challenger(s)	IPR No.	Challenged Claims	Instituted Grounds	# of P/PO Experts	2-Consid.	Claim Type	Status
Hospira	2017-00804	1-3, 5, 7, 9-11, 17-33	§ 103	2	Y	U	FWD – Claims Valid (Appealed)
Samsung Bioepis	2017-01958	1-3, 5, 7, 9-11, 17-33	§ 103	3/NA	Y	U	FWD – Claims Valid (J/W '804)
Celltrion	2017-01139	1-3, 5, 7, 9-11, 17-33	§ 103	1/2	Y	U	FWD – Claims Valid (Appealed)
	• • • • • •						

108



Representative Claim

- 1. A method for the treatment of a human patient diagnosed with cancer characterized by an overexpression of an ErbB2 receptor by administering an effective amount of an anti-ErbB2 antibody to the human patient, giving:
 - a) an initial dose of at least approximately 5 mg/kg of the anti-ErbB2 antibody;
 - a plurality of subsequent doses of the antibody in an amount that is approximately the same or less than the initial dose, wherein the subsequent doses are separated in time from each other by at least two weeks; and
 - c) an effective amount of a chemotherapeutic agent.

Challenger(s)	IPR No.	Challenged Claims	Instituted Grounds	# of P/PO Experts	2-Consid.	Claim Type	Status
Hospira	2017-00805	1-3, 5, 7, 9-11, 16-28, 30-40	§ 103	2	Y	U	FWD – Claims Valid (Appealed)
Celltrion	2017-01140	1-3, 5, 7, 9-11, 13-28, 30-40	§ 103	1/0	Y	U	FWD – Claims Valid (Appealed)

- 1. A method for the treatment of a human patient diagnosed with cancer characterized by an overexpression of an ErbB2 receptor by administering an effective amount of an anti-ErbB2 antibody to the human patient, giving:
 - a) an initial dose of at least approximately 5 mg/kg of the anti-ErbB2 antibody;
 - b) a plurality of subsequent doses of the antibody in an amount that is approximately the same or less than the initial dose, wherein the subsequent doses are separated in time from each other by at least two weeks; and
 - c) an effective amount of a chemotherapeutic agent.

Challenger(s)	IPR No.	Challenged Claims	Instituted Grounds	# of P/PO Experts	2-Consid.	Claim Type	Status
Samsung Bioepis	2017-01959	1-3, 5, 7, 9-11, 16-28, 30-40	NA	2/NA	Y	U	FWD – Claims Valid (J/W '805)



1. A method of adjuvant therapy by administering to a human subject with nonmetastatic HER2 positive breast cancer, following definitive surgery, anthracycline/cyclophosphamide (AC) based chemotherapy, followed by sequential administration of a taxoid and trastuzumab, or an antibody that blocks binding of trastuzumab to HER2.

Challenger(s)	IPR No.	Challenged Claims	Instituted Grounds	# of P/PO Experts	2-Consid.	Claim Type	Status
Pfizer	2017-01726	1-13	NA	3/NA	Y	U	Institution Denied
Pfizer	2017-01727	1-13	NA	3/NA	Y	U	Institution Denied
Celltrion	2017-00959	1-13	NA	1/NA	Y	U	Terminated – Adverse Judgment



1. A composition of a mixture of anti-HER2 antibody and one or more acidic variants thereof, wherein the amount of the acidic variant(s) is less than about 25%.

Challenger(s)	IPR No.	Challenged Claims	Instituted Grounds	# of P/PO Experts	2-Consid.	Claim Type	Status
Pfizer	2017-02019	1-3	NA	2/3	Y	С	Terminated
Pfizer	2018-00330	1-3	NA	3/0	Y	С	Institution Denied



- 1. A therapeutic composition of a mixture of anti-HER2 antibody and one or more acidic variants thereof, wherein:
 - a) the amount of the acidic variant(s) is less than about 25%;
 - b) the acidic variant(s) are predominantly deamidated variants, wherein one or more asparagine residues of the anti-HER2 antibody have been deamidated;
 - c) the anti-HER2 antibody is humMAb4D5-8;
 - d) the deamidated variants have Asn30 in CDR1 of either or both VL regions of humMAb4D5-8 converted to aspartate; and
 - e) a pharmaceutically acceptable carrier.

Challenger(s)	IPR No.	Challenged Claims	Instituted Grounds	# of P/PO Experts	2-Consid.	Claim Type	Status
Pfizer	2017-02020	1, 5-7	NA	2/3	Y	С	Terminated
Pfizer	2018-00331	1-20	NA	1/0	Y	С	Institution Denied



1. A nucleic acid encoding the amino acid sequence of the C-terminal part of the CH3-domain of an immunoglobulin of the class IgA or IgG, or the amino acid sequence of the C-terminal part of the CH4-domain of an immunoglobulin of the class IgE or IgM, wherein the glycine-lysine-dipeptide comprised in said amino acid sequence of the C-terminal part of the CH3- or CH4-domain is encoded by one of the following nucleic acid sequences: ggaaca, ggcaac, gggaaa, ggaaag, ggcaag, and gggaag; the nucleic acid ggaaaa; or the nucleic acid ggcaaa.

*Also being asserted regarding Rituxan and Auastin

Challenger(s)	IPR No.	Challenged Claims	Instituted Grounds	# of P/PO Experts	2-Consid.	Claim Type	Status
Pfizer	2018-01219	1-5, 10-12, 20	§§ 102, 103 for claim 20	1/0	Y	С	Terminated After Institution (Settled)





> Three IPRs filed challenging three different patents

Biogen Patent	Challenger(s)	IPR No.	# of P/PO Experts	2-Consid.	Claim Type	Status
8,815,236	Swiss Pharma	2016-00912	5/0	Ν	U	Institution Denied
8,349,321	Swiss Pharma	2016-00915	4/0	Ν	F	Institution Denied
8,900,577	Swiss Pharma	2016-00916	4/0	Ν	F	Institution Denied



Tysabri

 A method of treatment by administering to a patient with multiple sclerosis a therapeutic amount of a stable, aqueous pharmaceutical formulation of about 20 mg/ml to about 150 mg/ml of natalizumab, about 10 mM phosphate buffer, about 140 mM sodium chloride, and polysorbate 80 present in an amount of about 0.001% to 2% (w/v).

Challenger(s)	IPR No.	Challenged Claims	Instituted Grounds	# of P/PO Experts	2-Consid.	Claim Type	Status
Swiss Pharma	2016-00912	1-16, 21-22	None	5/0	Ν	U	Institution Denied

1. A stable, aqueous pharmaceutical formulation of 20 mg/ml of natalizumab, about 10 mM sodium phosphate buffer, 8.18 mg/ml of sodium chloride, and 0.2 mg/ml of polysorbate 80, and wherein the formulation has a pH of 6.1.

Challenger(s)	IPR No.	Challenged Claims	Instituted Grounds	# of P/PO Experts	2-Consid.	Claim Type	Status
Swiss Pharma	2016-00915	1-4	None	4/0	Ν	F	Institution Denied

 A stable, aqueous pharmaceutical formulation of about 20 mg/ml to about 150 mg/ml of natalizumab, polysorbate 80 present in an amount of about 0.001% to 2% (w/v), about 10 mM phosphate buffer, and about 140 mM NaCl.

Challenger(s)	IPR No.	Challenged Claims	Instituted Grounds	# of P/PO Experts	2-Consid.	Claim Type	Status
Swiss Pharma	2016-00916	1, 3-7, 9-12	None	4/0	Ν	F	Institution Denied









> Four IPRs filed challenging two patents

Ono Pharm. Patent	Challenger(s)	IPR No.	# of P/PO Experts	2-Consid.	Claim Type	Status
9,067,999	 Merck Merck 	 2016-01217 2016-01218 	1) 1/NA 2) 1/NA	1) NA 2) NA	1) U 2) U	 Settled Settled
9,073,994	 Merck Merck 	 2016-01219 2016-01221 	1) 1/NA 2) 1/NA	1) NA 2) NA	1) U 2) U	 Settled Settled

1. A method of treating a lung cancer comprising administering a composition comprising a human or humanized anti-PD-1 monoclonal antibody to a human with the lung cancer, wherein the administration of the composition treats the lung cancer in the human.

Challenger(s)	IPR No.	Challenged Claims	Instituted Grounds	# of P/PO Experts	2-Consid.	Claim Type	Status
Merck	2016-01217	1, 6-14, 19-20, 24-27, 29-30	§§ 102, 103 for all claims	1/NA	NA	U	Settled
Merck	2016-01218	1, 6-14, 19-20, 24-27, 29-30	§§ 102, 103 for all claims	1/NA	NA	U	Settled

1. A method of treating a metastatic melanoma comprising intravenously administering an effective amount of a composition comprising a human or humanized anti-PD-1 monoclonal antibody and a solubilizer in a solution to a human with the metastatic melanoma, wherein the administration of the composition treats the metastatic melanoma in the human.

Challenger(s)	IPR No.	Challenged Claims	Instituted Grounds	# of P/PO Experts	2-Consid.	Claim Type	Status
Merck	2016-01219	1-3, 8-9, 14-15, 19- 22, 25-26	§§ 102, 103 for all claims	1/NA	NA	U	Settled
Merck	2016-01221	1-3, 8-9, 14-15, 19- 22, 25-26	§§ 102, 103 for all claims	1/NA	NA	U	Settled







> Two IPRs filed challenging two patents

Genentech Patent	Challenger(s)	IPR No.	# of P/PO Experts	2-Consid.	Claim Type	Status
7,622,115	Hospira	2016-01771	1/2	Y	U	FWD – Claims Invalid; Genentech Appealed
9,795,672	Pfizer	2018-00373	1/0	Y	U	Institution Denied





1. A method for treating cancer in a patient by administering an effective amount of bevacizumab and assessing the patient for gastrointestinal perforation.

Challenger(s)	IPR No.	Challenged Claims	Instituted Grounds	# of P/PO Experts	2-Consid.	Claim Type	Status
Hospira	2016-01771	1-5	§§ 102, 103 for all claims	1/2	Y	U	FWD – Claims Invalid Affirmed on Appeal





1. A method for treating cancer in a patient by administering an effective amount of bevacizumab and assessing the patient for gastrointestinal perforation.

Challenger(s)	IPR No.	Challenged Claims	Instituted Grounds	# of P/PO Experts	2-Consid.	Claim Type	Status
Pfizer	2018-00373	1-18	NA	1/0	Y	U	Institution Denied









> One IPR filed challenging one patent

Representative Claim

 A method of administering at least one EPO dose to a patient according to an EPO dosing regimen, wherein said regimen maintains at least a serum EPO concentration above a predose level for about five to about 30 days between doses.

Challenger(s)	IPR No.	Challenged Claims	Instituted Grounds	# of P/PO Experts	2-Consid.	Claim Type	Status
Hospira	2013-00365	1-7, 12, 14-28	NA	3/0	NA		Not Instituted; Janssen Disclaimed All of the Challenged Claims









> One IPR filed challenging one patent

Representative Claim

1. A stable formulation suitable for subcutaneous administration of at least 100 mg/ml CTLA4Ig molecule, a sugar selected from the group consisting of sucrose, lactose, maltose, mannitol and trehalose and mixtures thereof, and a pharmaceutically acceptable aqueous carrier, wherein the formulation has a pH range of from 6 to 8, viscosity from 9 to 20 cps, and the weight ratio of sugar:protein of 1.1:1 or higher.

Challenger(s)	IPR No.	Challenged Claims	Instituted Grounds	# of P/PO Experts	2-Consid.	Claim Type	Status
Momenta	2015-01537	1-15	§ 103	1/2	Y	F	FWD – Claims Valid Momenta Appealed (Case No. 17-1694); Momenta ordered to show cause as to why appeal should not be dismissed as moot due to lack of Article III standing









Neulasta-Related IPRs

> Eight IPRs filed challenging five patents

Amgen Patent	Challenger(s)	IPR No.	# of P/PO Experts	2-Consid.	Claim Type	Status
8,952,138* *Also asserted against Neupogen	Apotex	2016- 01542	1/1	Ν	Μ	FWD – Claims 1-24 unpatentable but reversed by Federal Circuit on appeal. Federal Circuit found claims not obvious.
9,856,287	 Fresenius Kabi Fresenius Kabi Lupin 	 2019- 00971 2020- 00314 2021- 00326 	 1/0 1/0 1/0 1/1 	1) Y 2) N 3) N	1) M 2) M 3) M	 Institution Denied Terminated Before Institution (Settled) Institution Denied
8,940,878	Kashiv Biosciences	2019- 00791	1/0	Y	Μ	Terminated After Institution (Settled)

Neulasta-Related IPRs (cont.)

> Eight IPRs filed challenging five patents

Amgen Patent	Challenger(s)	IPR No.	# of P/PO Experts	2-Consid.	Claim Type	Status
9,643,997	 Kashiv Biosciences Fresenius Kabi 	1) 2019- 00797 2) 2019- 01183	1) 1/0 2) 1/1	1) Y 2) N	1) M 2) M	 Terminated After Institution (Settled) Terminated After Institution (Settled)
8,273,707	Hospira	2021- 00528	1/0	Y	М	Terminated After Institution (Settled)

8,952,138 IPR

Representative Claim

- a) A method of refolding a protein expressed in a non-mammalian expression system and present in a volume at a concentration of 2.0 g/L or greater that includes:
 - a) contacting the protein with a refold buffer that has a redox component with a final thiol-pair ratio in the range of 0.001 to 100, a redox buffer strength of 2 mM or greater, and one or more of:
 - a denaturant;
 - ii. an aggregation suppressor; and
 - iii. a protein stabilizer to form a refold mixture;
 - b) incubating the refold mixture; and
 - c) isolating the protein from the refold mixture.

Challenger(s)	IPR No.	Challenged Claims	Instituted Grounds	# of P/PO Experts	2-Consid.	Claim Type	Status
Apotex	2016-01542	1-24	§ 103 for all claims	1/1	Ν	Μ	FWD – Claims 1-24 unpatentable but reversed by Federal Circuit on appeal. Federal Circuit found claims not obvious.



9,856,287 IPR

Representative Claim

Morgan Lewis

- 1. A method of refolding proteins expressed in a non-mammalian expression system, the method comprising:
 - a) contacting the proteins with a preparation that supports the renaturation of at least one of the proteins to a biologically active form, to form a refold mixture, the preparation comprising:
 - at least one ingredient selected from the group consisting of a denaturant, an aggregation suppressor, and a protein stabilizer;
 - ii. an amount of oxidant; and
 - iii. an amount of reductant, wherein the amounts of the oxidant and the reductant are related through a thiol-pair ratio and a thiol-pair buffer strength, wherein the thiol-pair ratio is in the range of 0.001-100; and wherein the thiol-pair buffer strength maintains the solubility of the preparation; and
 - b) incubating the refold mixture so that at least about 25% of the proteins are properly refolded.

Challenger(s)	IPR No.	Challenged Claims	Instituted Grounds	# of P/PO Experts	2-Consid.	Claim Type	Status
Fresenius Kabi	2019-00971	1, 4-6, 8-10, 12, 14-16, 19-21, 23-26, 29-30	NA	1/0	Y	Μ	Institution Denied
Fresenius Kabi	2020-00314	1, 4-6, 8-10, 12, 14-16, 19-21, 23-26, 29-30	NA	1/0	Ν	Μ	Terminated Before Institution (Settled)
Lupin	2021-00326	1-30	NA	1/1	Ν	М	Institution Denied
	1						

130

8,940,878 IPR

Representative Claim

- 1. A method of purifying a protein expressed in a non-native soluble form in a non-mammalian expression system comprising:
 - a) lysing a non-mammalian cell in which the protein is expressed in a non-native soluble form to generate a cell lysate;
 - b) contacting the cell lysate with a separation matrix under conditions suitable for the protein to associate with the separation matrix;
 - c) washing the separation matrix; and
 - d) eluting the protein from the separation matrix, wherein the separation matrix is an affinity resin selected from the group consisting of Protein A, Protein G, and a synthetic, mimetic affinity resin.

Challenger(s)	IPR No.	Challenged Claims	Instituted Grounds	# of P/PO Experts	2-Consid.	Claim Type	Status
Kashiv Biosciences	2019-00791	7-8, 11-13, 15-19, 21	§§ 102, 103	1/0	Y	Μ	Terminated After Institution (Settled)

9,643,997 IPR

Representative Claim

- 1. A method of purifying a protein expressed in a non-native soluble form in a non-mammalian expression system comprising:
 - a) lysing a non-mammalian cell in which the protein is expressed in a non-native soluble form to generate a cell lysate;
 - b) contacting the cell lysate with a separation matrix under conditions suitable for the protein to associate with the separation matrix;
 - c) washing the separation matrix; and
 - d) eluting the protein from the separation matrix.

Challenger(s)	IPR No.	Challenged Claims	Instituted Grounds	# of P/PO Experts	2-Consid.	Claim Type	Status
Kashiv Biosciences	2019-00797	9-10, 13-15, 17-21, 23, 26-30	§§ 102, 103	1/0	Y	М	Instituted. Terminated After Institution (Settled)
Fresenius Kabi	2019-01183	9-10, 13-21, 23-30	§§ 102, 103	1/1	Ν	М	Instituted. Terminated After Institution (Settled)



8,273,707 IPR

Representative Claim

1. A process for purifying a protein on a hydrophobic interaction chromatography column such that the dynamic capacity of the column is increased for the protein comprising mixing a preparation containing the protein with a combination of a first salt and a second salt, loading the mixture onto a hydrophobic interaction chromatography column, and eluting the protein, wherein the first and second salts are selected from the group consisting of citrate and sulfate, citrate and acetate, and sulfate and acetate, respectively, and wherein the concentration of each of the first salt and the second salt in the mixture is between about 0.1M and about 1.0.

Challenger(s)	IPR No.	Challenged Claims	Instituted Grounds	# of P/PO Experts	2-Consid.	Claim Type	Status
Hospira	2021-00528	1, 2, 4, 8, 10, and 11	NA	1/0	Y	М	Instituted







> Three IPRs filed challenging two patents

Hoffmann-La Roche Patent	Challenger(s)	IPR No.	# of P/PO Experts	2-Consid.	Claim Type	Status
8,163,522	Coalition for Affordable Drugs (Kyle Bass)	2015-01792	1/0	Y	Μ	Institution Denied
	Coherus	2017-01916	1/2	Y	М	Institution Denied
8,063,182	Coherus	2017-02066	1/2	Y	С	Institution Denied

Enbrel

Representative Claim

- 1. A method comprising the steps of:
 - a) culturing a host cell with a polynucleotide, wherein the polynucleotide encodes a protein consisting of:
 - i. the extracellular region of an insoluble human TNF receptor, wherein the insoluble human TNF receptor has an apparent molecular weight of about 75 kilodaltons as determined on a non-reducing SDS-polyacrylamide gel and the amino acid sequence LPAQVAFXPYAPEPGSTC (SEQ ID NO:10); and
 - ii. all of the domains of the constant region of a human IgG immunoglobulin heavy chain other than the first domain of said constant region; and
 - b) purifying an expression product of the polynucleotide from the cell mass or the culture medium.

Challenger(s)	IPR No.	Challenged Claims	Instituted Grounds	# of P/PO Experts	2-Consid.	Claim Type	Status
Coalition for Affordable Drugs (Kyle Bass)	2015-01792	1-10	NA	1/0	Y	М	Institution Denied
Coherus	2017-01916	1-10	NA	1/2	Y	М	Institution Denied



1. An isolated antibody that binds specifically to the polypeptide of SEQ ID NO:548.

Challenger(s)	IPR No.	Challenged Claims	Instituted Grounds	# of P/PO Experts	2-Consid.	Claim Type	Status
Coherus	2017-02066	2-36	NA	1/2	Y	С	Institution Denied









> Three IPRs filed challenging one patent

Hofmann- LaRoche Patent	Challenger(s)	IPR No.	# of P/PO Experts	2-Consid.	Claim Type	Status
8,679,487	Sanofi-Aventis	2017-01879	1/1	Ν	С	FWD – Claims 1-14, 16-17 Patentable
	Sanofi-Aventis	2017-01129	2/0	Ν	С	Institution Denied
	Sanofi-Aventis	2017-01884	1/3	Ν	С	FWD – Claims 1-17 Unpatentable



Dupixent

Representative Claim

1. An isolated human antibody that competes with a reference antibody for binding to human IL-4 interleukin-4 (IL-4) receptor, wherein the light chain of said reference antibody comprises the amino acid sequence of SEQ ID NO:10, and the heavy chain of said reference antibody comprises the amino acid sequence of SEQ ID NO:12.

Challenger(s)	IPR No.	Challenged Claims	Instituted Grounds	# of P/PO Experts	2-Consid.	Claim Type	Status
Sanofi-Aventis	2017-01879	1-14, 16-17	§ 102	1/1	Ν	С	FWD – Claims 1-14, 16-17 Patentable
Sanofi-Aventis	2017-01129	1-17	NA	2/0	Ν	С	Institution Denied
Sanofi-Aventis	2017-01884	1-17	§ 103	1/3	Ν	С	FWD – Claims 1-17 Unpatentable









Soliris-Related IPRs

> Three IPRs filed challenging three patents

Alexion Patent	Challenger(s)	IPR No.	# of P/PO Experts	2-Consid.	Claim Type	Status
9,725,504	Amgen	2019- 00739	1/3	Ν	Μ	Terminated After Institution (Settled)
9,718,880	Amgen	2019- 00740	1/3	Y	С	Terminated After Institution (Settled)
9,732,149	Amgen	2019- 00741	1/3	Y	С	Terminated After Institution (Settled)



1. A method of treating a patient suffering from paroxysmal nocturnal hemoglobinuria (PNH) comprising administering to the patient a pharmaceutical composition comprising an antibody that binds C5, wherein the antibody comprises a heavy chain consisting of SEQ ID NO:2 and a light chain consisting of SEQ ID NO:4.

Challenger(s)	IPR No.	Challenged Claims	Instituted Grounds	# of P/PO Experts	2-Consid.	Claim Type	Status
Amgen	2019-00739	1-10	§§ 102, 103	1/3	Ν	Μ	Terminated After Institution (Settled)



1. A pharmaceutical composition for use in treating a patient afflicted with PNH, wherein the composition is a sterile, preservative free, 300 mg single-use dosage form comprising 30 ml of a 10 mg/ml antibody solution, wherein the antibody comprises a heavy chain consisting of SEQ ID NO:2 and a light chain consisting of SEQ ID NO:4.

Challenger(s)	IPR No.	Challenged Claims	Instituted Grounds	# of P/PO Experts	2-Consid.	Claim Type	Status
Amgen	2019-00740	1-3	§§ 102, 103	1/3	Y	С	Terminated After Institution (Settled)

9,732,149 IPR

Representative Claim

1. An antibody that binds C5 comprising a heavy chain consisting of SEQ ID NO:2 and a light chain consisting of SEQ ID NO:4.

Challenger(s)	IPR No.	Challenged Claims	Instituted Grounds	# of P/PO Experts	2-Consid.	Claim Type	Status
Amgen	2019-00741	1	§§ 102, 103	1/3	Y	С	Terminated After Institution (Settled)

Insulin Glargine

INSULIN GLARGINE



Insulin Glargine–Related IPRs

> Two IPRs filed challenging two patents

Sanofi Patent	Challenger(s)	IPR No.	# of P/PO Experts	2-Consid.	Claim Type	Status
7,476,652	Mylan	2017-01526	3/2	Y	F	FWD – Claims 1-25 Unpatentable
7,713,930	Mylan	2017-01528	3/2	Y	F	FWD – Claims 1-20 Unpatentable



1. A pharmaceutical formulation comprising Gly(A21), Arg(B31), Arg(B32)-human insulin; at least one chemical entity chosen from polysorbate 20 and polysorbate 80; at least one preservative; and water, wherein the pharmaceutical formulation has a pH in the acidic range from 1 to 6.8.

Challenger(s)	IPR No.	Challenged Claims	Instituted Grounds	# of P/PO Experts	2-Consid.	Claim Type	Status
Mylan	2017-01526	1-25	§ 103	3/2	Y	F	FWD – Claims 1-25 Unpatentable

1. A pharmaceutical formulation comprising Gly(A21), Arg(B31), Arg(B32)-human insulin; at least one chemical entity chosen from esters and ethers of polyhydric alcohols; at least one preservative; and water, wherein the pharmaceutical formulation has a pH in the acidic range from 1 to 6.8.

Challenger(s)	IPR No.	Challenged Claims	Instituted Grounds	# of P/PO Experts	2-Consid.	Claim Type	Status
Mylan	2017-01528	1-20	§ 103	3/2	Y	F	FWD – Claims 1-20 Unpatentable



PEN-TYPE INJECTOR FOR INSULIN GLARGINE



> Thirteen IPRs filed challenging six patents related to pen-type injector for insulin

Sanofi Patent	Challenger(s)	IPR No.	# of P/PO Experts	2-Consid.	Claim Type	Status
8,603,044	1) Mylan 2) Mylan	1) 2018-01675 2) 2018-01676	1) 3/3 2) 3/3	Y	Pen-type injector	 FWD – All Challenged Claims Unpatentable FWD – All Challenged Claims Unpatentable
8,679,069	 Mylan Pfizer 	 2018-01670 2019-00979 	1) 3/3 2) 3/3	Y	Pen-type injector	 FWD – Claim 1 Unpatentable as Obvious FWD – All Challenged Claims Unpatentable



> Thirteen IPRs filed challenging six patents related to pen-type injector for insulin

Sanofi Patent	Challenger(s)	IPR No.	# of P/PO Experts	2-Consid.	Claim Type	Status
	 Mylan Mylan, Pfizer Mylan, Pfizer Mylan, Pfizer Mylan, Pfizer 	 2018-01677 2018-01678 (2019-00980 joined) 2018-01679 (2019-00981 joined) 2019-00122 (2019-00982 joined) 	 1/NA 3/3 3/3 3/3 3/3 	1) NA 2) Y 3) Y 4) Y	Pen-type injector	 Petitioner's Unopposed Motion to Dismiss Granted FWD – All Challenged Claims Unpatentable



> Thirteen IPRs filed challenging six patents related to pen-type injector for insulin

Sanofi Patent	Challenger(s)	IPR No.	# of P/PO Experts	2-Consid.	Claim Type	Status
9,526,844	 Mylan, Pfizer Mylan, Pfizer 	 2018-01680 (2019-01022) joined) 2018-01682 	1) 3/3 2) 3/3	1) Y 2) Y	Pen-type injector	 1) FWD – All Challenged Claims Unpatentable 2) FWD – All Challenged
		(2019-01023 joined)	, .	·		Claims Unpatentable
	3) Mylan	3) 2018-01696	3) 1/0	3) N		3) Not Instituted
9,604,008	Mylan, Pfizer	2018-01684 (2019-00987 joined)	3/3	Y	Pen-type injector	FWD – Claims 1, 7, 8, 17 Unpatentable; Claims 3 and 11 Found Patentable
RE47614	Mylan	2019-01657	2/1	Ν	Pen-type injector	FWD – All Challenged Claims Unpatentable



11. A housing part for a medication dispensing apparatus, said housing part comprising: a main housing, said main housing extending from a distal end to a proximal end; a dose dial sleeve positioned within said housing, said dose dial sleeve comprising a helical groove configured to engage a threading provided by said main housing, said helical groove provided along an outer surface of said dose dial sleeve; a dose dial grip disposed near a proximal end of said dose dial sleeve; a piston rod provided within said housing, said piston rod is non-rotatable during a dose setting step relative to said main housing; a drive sleeve extending along a portion of said piston rod, said drive sleeve comprising an internal threading near a distal portion of said drive sleeve, said internal threading adapted to engage an external thread of said piston rod; and, a tubular clutch located adjacent a distal end of said dose dial grip, said tubular clutch operatively coupled to said dose dial grip, wherein said dose dial sleeve has a first lead and said internal threading of said drive sleeve has a second lead, and wherein said first lead and said second lead are different.

Challenger(s)	IPR No.	Challenged Claims	Instituted Grounds	# of P/PO Experts	2-Consid.	Claim Type	Status
Mylan	2018-01675	11, 14, 15, 18, 19	§ 103	3/3	Y	Pen-type injector	FWD – All Challenged Claims Unpatentable
Mylan	2018-01676	11, 14, 15, 18, 19	§ 103	3/3	Y	Pen-type injector	FWD – All Challenged Claims Unpatentable

1. A housing part for a medication dispensing apparatus, said housing part comprising: a main housing, said main housing extending from a distal end to a proximal end; a dose dial sleeve positioned within said housing, said dose dial sleeve comprising a helical groove configured to engage a threading provided by said main housing, said helical groove provided along an outer surface of said dose dial sleeve; a dose dial grip disposed near a proximal end of said dose dial sleeve; a piston rod provided within said housing, said piston rod is non-rotatable during a dose setting step relative to said main housing; a drive sleeve extending along a portion of said piston rod, said drive sleeve comprising an internal threading near a distal portion of said drive sleeve, said internal threading adapted to engage an external thread of said piston rod; and, a tubular clutch located adjacent a distal end of said dose dial grip, said tubular clutch operatively coupled to said dose dial grip, wherein said dose dial sleeve extends circumferentially around at least a portion of said tubular clutch.

Challenger(s)	IPR No.	Challenged Claims	Instituted Grounds	# of P/PO Experts	2-Consid.	Claim Type	Status
Mylan	2018-01670	1	§ 103	3/3	Y	Pen-type injector	FWD – Claim 1 Unpatentable as Obvious
Pfizer	2019-00979	1-3	§ 103	3/3	Y	Pen-type injector	FWD – All Challenged Claims Unpatentable

51. A clutch for use within a pen type drug delivery device, said clutch comprising a tubular body, said tubular body extending from a distal end to a proximal end; and said distal end of said tubular body having a diameter sized such that said distal end of said tubular body may be positioned within a proximal end of a dial member.

Challenger(s)	IPR No.	Challenged Claims	Instituted Grounds	# of P/PO Experts	2-Consid.	Claim Type	Status
Mylan	2018-01677	51-57	NA	1/NA	NA	Pen-type injector	Petitioner's Unopposed Motion to Dismiss Granted
Mylan, Pfizer	2018-01679 (2019-00981 joined)	51-57	§§ 102, 103	3/3	Y	Pen-type injector	FWD – All Challenged Claims Unpatentable



1. A housing part for a medication dispensing apparatus, said housing part comprising: a main housing, said main housing extending from a distal end to a proximal end; a dose dial sleeve positioned within said housing, said dose dial sleeve comprising a helical groove configured to engage a threading provided by said main housing; a dose knob disposed near a proximal end of said dose dial sleeve; a piston rod provided within said housing, said piston rod is non-rotatable during a dose setting step relative to said main housing; a driver extending along a portion of said piston rod, said driver comprising an internal threading near a distal portion of said driver, said internal threading adapted to engage an external thread of said piston rod; and, a tubular clutch located adjacent a distal end of said dose knob, said tubular clutch operatively coupled to said dose knob, wherein said dose dial sleeve extends circumferentially around at least a portion of said tubular clutch.

Challenger(s)	IPR No.	Challenged Claims	Instituted Grounds	# of P/PO Experts	2-Consid.	Claim Type	Status	
Mylan, Pfizer	2018-01678 (2019-00980 joined)	1-6, 12-18, 20, 23, 26-30, 32, 33, 36, and 38- 40	§ 103	3/3	Y	Pen-type injector	FWD – All Challenged Claims Unpatentable	
Mylan, Pfizer	2019-00122 (2019-00982 joined)	1-6, 12-18, 20, 23, 26-30, 32, 33, 36, and 38- 40	§ 103	3/3	Y	Pen-type injector	FWD – All Challenged Claims Unpatentable	
Morgan Lewis								

9,526,844 IPR

Representative Claim

21. A drug delivery device comprising: a housing comprising a dose dispensing end and a first thread; a dose indicator comprising a second thread that engages with the first thread; a driving member comprising a third thread; a sleeve that is (i) disposed between the dose indicator and the driving member and (ii) releasably connected to the dose indicator; a piston rod comprising either an internal or an external fourth thread that is engaged with the third thread; a piston rod holder that is rotatably fixed relative to the housing and configured to (i) prevent the piston rod from rotating during dose setting and (ii) permit the piston rod to traverse axially towards the distal end during dose dispensing; wherein: the housing is disposed at an outermost position of the drug delivery device; the dose indicator is disposed between the housing and the sleeve and is configured to (i) rotate and traverse axially away from the dose dispensing end during dose setting and (ii) rotate and traverse axially towards the device is rotatably fixed relative to the dose dispensing end during dose dispensing; the driving member is configured to rotate relative to the piston rod; the sleeve is rotatably fixed relative to the driving member and configured to traverse axially with the dose indicator; and the driving member are configured to rotate relative to one another during dose dispensing; and the piston rod is configured to traverse axially towards the dose dispensing.

Challenger(s)	IPR No.	Challenged Claims	Instituted Grounds	# of P/PO Experts	2-Consid.	Claim Type	Status	
Mylan, Pfizer	2018-01680 (2019-01022 joined)	21-30	§§ 102, 103	3/3	Y	Pen-type injector	FWD – All Challenged Claims Unpatentable	
Mylan, Pfizer	2018-01682 (2019-01023 joined)	21-30	§ 103	3/3	Y	Pen-type injector	FWD – All Challenged Claims Unpatentable	
Mylan	2018-01696	21-30	§ 103	1/0	Ν	Pen-type injector	Not Instituted	
Morgan Lewis 164								

1. A drive mechanism for use in a drug delivery device comprising: a housing comprising a helical thread; a dose dial sleeve having a threaded surface that is engaged with the helical thread of the housing, an insert provided in the housing, where the insert has a threaded circular opening; a drive sleeve releasably connected to the dose dial sleeve and having an internal helical thread; a piston rod having a first thread and a second thread, wherein the first thread is engaged with the threaded circular opening of the insert and the second thread is engaged with the internal helical thread of the drive sleeve; and a clutch located between the dose dial sleeve and the drive sleeve, wherein the clutch is located (i) radially outward of the drive sleeve and (ii) radially inward of the dose dial sleeve.

Challenger(s)	IPR No.	Challenged Claims	Instituted Grounds	# of P/PO Experts	2-Consid.	Claim Type	Status
Mylan, Pfizer	2018-01684 (2019-00987 joined)	1, 3, 7, 8, 11, 17	§ 103	3/3	Y	Pen-type injector	FWD – Claims 1, 7, 8, 17 Unpatentable; Claims 3 and 11 Found Patentable



1. A drug delivery device comprising: a housing with a proximal end and a distal end, a cartridge adapted to accommodate a drug, a cartridge retaining member adapted to retain the cartridge, the cartridge retaining member releasably secured to the housing, and a spring washer arranged within the housing so as to exert a force on the cartridge and to secure the cartridge against movement with respect to the cartridge retaining member, wherein the spring washer has at least two fixing elements configured to axially and rotationally fix the spring washer relative to the housing.

Challenger(s)	IPR No.	Challenged Claims	Instituted Grounds	# of P/PO Experts	2-Consid.	Claim Type	Status
Mylan	2019-01657	1-18	§ 103	2/1	Ν	Pen-type injector	FWD – Claims 1-18 Unpatentable





© 2022 Morgan, Lewis & Bockius LLP © 2022 Morgan Lewis Stamford LLC © 2022 Morgan, Lewis & Bockius UK LLP

Morgan, Lewis & Bockius UK LLP is a limited liability partnership registered in England and Wales under number OC378797 and is a law firm authorised and regulated by the Solicitors Regulation Authority. The SRA authorisation number is 615176.

Our Beijing and Shanghai offices operate as representative offices of Morgan, Lewis & Bockius LLP. In Hong Kong, Morgan, Lewis & Bockius is a separate Hong Kong general partnership registered with The Law Society of Hong Kong. Morgan Lewis Stamford LLC is a Singapore law corporation affiliated with Morgan, Lewis & Bockius LLP.

This material is provided for your convenience and does not constitute legal advice or create an attorney-client relationship. Prior results do not guarantee similar outcomes. Attorney Advertising.