Morgan Lewis



FAST BREAK: HEALTHCARE INVESTMENTS

Andy Ray, Partner, DC Corporate Business Transactions Group Leader





Joe Statter, President, Evergreen Advisors Capital



Morgan Lewis



1. MARKET ENVIRONMENT & INDUSTRY OVERVIEW

Digital Health Taxonomy

Patient Engagement

Solutions equip healthcare providers to e-connect with patients and families through engagement with patient portal adoption, secure messaging, social media, and other emerging technologies

Care Coordination

Software applications enable communication between teams of health care providers and patients through patient portals, electronic medical records, and data integration with IoT devices

Data Capture & Analytics

Software integration and analytics capabilities used in conjunction with connected devices allow for data capture and remote monitoring to drive improved health outcomes. Data collected helps drive decision support systems

Telemedicine

The remote delivery of healthcare services and clinical information using telecommunications technology. This includes a wide array of clinical services using the internet, wireless, satellite, and telephone media, and can be categorized into three segments: store-and-forward, remote patient monitoring, and real-time interaction.

Interoperability - Tools and Technology

Interoperability between medical devices, healthcare applications and EMR solutions that maximizes workflow, transforms the patient experience, and improves the quality of care delivery

Sensors & Wearables

With the adoption of electronic medical records and integration with smartphone technology, wearable and implantable devices provide actionable data with use-cases ranging from general fitness to chronically ill "high risk" patients



Total Addressable Market

Total Addressable Market

CAGR

17.8%



Care Coordination



2016



2021

14.8%

Telemedicine



2016



2021

23.0%

Patient Engagement

Sources:

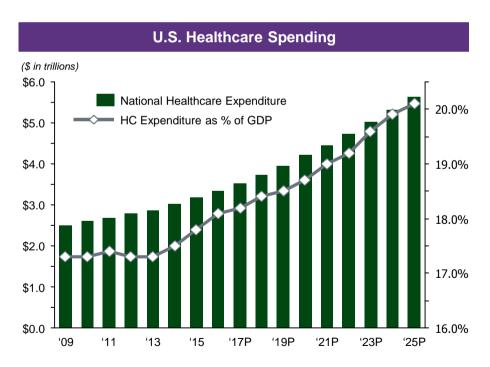
Research and Markets, Global Telemedicine Market Outlook 2021 Markets and Markets, Care Management Solutions Market Analysis & Global Forecast to 2021 Transparency Market Research Patient Engagement Solutions Market Global Industry Analysis

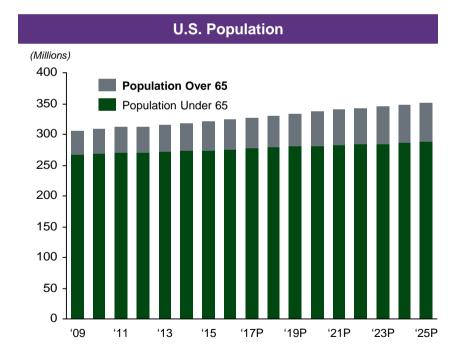
Key Growth Drivers

- Patient-centric government reform
- Demand for higher healthcare quality
- Rising awareness of self-care
- Aging population
- Rising incidences of chronic diseases
- Rising adoption of EMR systems
- Increasing trend in personal digital solutions
- Burden shifted from payers to providers

Healthcare Trends

- From 2015 to 2025, health spending is projected to grow at an average rate of 5.8% per year
- Healthcare spending is projected to grow 1.3 % faster than GDP per year from 2015 to 2025
- Healthcare share of GDP is expected to rise from 17.5% in 2014 to 20.1% by 2025
- · Population aging is also anticipated to contribute to faster overall growth in national health spending during this period
- Federal funding for Medicare and Medicaid is expected to increase at a 6.2% CAGR from 2017 to 2022 from due to an aging population and the PPACA





Source: Centers for Medicare & Medicaid Service IBIS World Markets & Research



Healthcare Trends (cont.)



- Patients with highly fragmented care have been shown to experience twice as many PCP visits as those with better care coordination.
- High fragmentation leads to approx. \$4500 more in annual spending per patient, and increased likelihood of preventable hospitalization.
- Result: Technologies that centralize care and provide disruptive patient engagement succeed



- NCR study indicates 72% of patients are more likely to choose healthcare providers that offer flexibility to interact with physicians virtually
- States allowing reimbursement has doubled YoY from 2014-2015
- Result: Virtual solutions are increasing among patients and providers



- A lack of adequate health information exchange and EMR interoperability is increasing costs and time wasted for providers and patients
- Delays in documentation and reduction in productivity can arise due to implementation problems and poor integration
- **Result**: Opportunities are emerging for innovative care delivery models



- All private and public providers are required to adopt and demonstrate EMR systems
- Physicians received incentive payment for complying with guidelines
- Medicare and Medicaid funding to increase by 6.2% CAGR
- Result: Increasing emphasis placed on innovate service lines to avoid penalties



- Paradigm shift from fee-for-service based models to value-based/bundled payment models
- Providers absorb more of the burden and must manage and oversee patients more effectively
- Emphasis on patient centered care and reducing costs
- **Result**: Bundled payments are becoming the new care delivery model across the care continuum



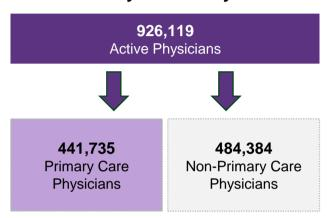
- Providers are engaging their care teams to scale capacity and throughput
- Patients are requiring faster turnaround and greater levels of convenience
- **Result:** Solutions with communication and coordination are imperative

Sources: George Palma, Electronic Health Records: The Good, the Bad, and the Ugly Jennifer Bresnick, "Poor Card Coordination Raisse Chronic Disease Costs by \$4500" IBIS World Market Research



Healthcare Trends (cont.)

Total Quantity of U.S. Physicians



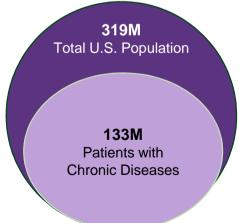
Supply/Demand Problem

- Demand for Physicians expected to exceed supply by a range from 61,700 to 94,700 in 2025
- Shortage of 14,900 to 35,600 primary care physicians by 2025
- Shortage of 37,400 to 60,300 non-primary care specialists by 2025
- Supply of Physician Assistants and Nurse Practitioners is increasing but not fast enough to offset the shortage of physicians

Addressing the Issue

- Innovation in delivery
- Greater use of technology
- Improved, efficient use of healthcare professionals on the care team
- Increase in federal support for residency

U.S. Patient Population with Chronic Diseases



Cost Problem

- Healthcare premiums for employer-sponsored family coverage has increased by 87% since 2000
- Healthcare coverage costs for people with a chronic condition average \$6,032 annually (5x higher than those without a condition)
- Chronic care accounts for 81% of hospital admissions, 91% of all prescriptions filled, and 76% of physician visits
- Costs of chronic illnesses represent 75% of U.S. annual healthcare spending.

Addressing the Issue

- Discussion of health goals with patients and providers
- Resources and tools to reinforce patient selfmanagement
- Patient engagement and patient activation
- Remote monitoring
- Digital medicine solutions

Sources

Association of American Medical Colleges, "Physician Supply and Demand Through 2025: Key Findings" Partnership to Fight Chronic Disease, "The Growing Crisis of Chronic Disease in the United States" Redi-Data/Kaiser Family Foundation, Total_Professionally Active Physicians

Morgan Lewis

Digital Health 1H 2016

- The first half of 2016 saw over \$3.9B in total venture funding.
- During a venture market that has become constrained, funding levels in digital health have risen.
- 2016 has set a record for the strongest first half of a year to date with the next highest being the first half of 2014.

\$3.9B	Venture capital invested in digital health companies in 1H
	2016

151	Digital health companies
131	raised more than \$2M

00/	Of total venture capital
8%	invested in digital health

65%	Of total digital health deals
03 /0	were early stage rounds

		motable maneaction
4	\$309M Analytics & Big Data	Flatiron Health (\$175M)
<u> </u>		
-	\$217M	Jawbone (\$165M)
	Wearables & Bio Sensing	
	\$184M	Health Catalyst (\$70M)
	Population Health Management	,
	\$132M	Pathway Genomics
	Personal Health Tools and Tracking	(\$40M)
	\$127M	MedCPU (\$35M)
<u></u>	EHR / Clinical Workflow	(,,,,,,,,,,,,,,,,,,,,,,,,,,,,,,,,,,,,,,
	\$122M	Proteus Health (\$50M)
	Digital Medical Devices	i Toteus Fleatti (\$50M)

Notable Transaction

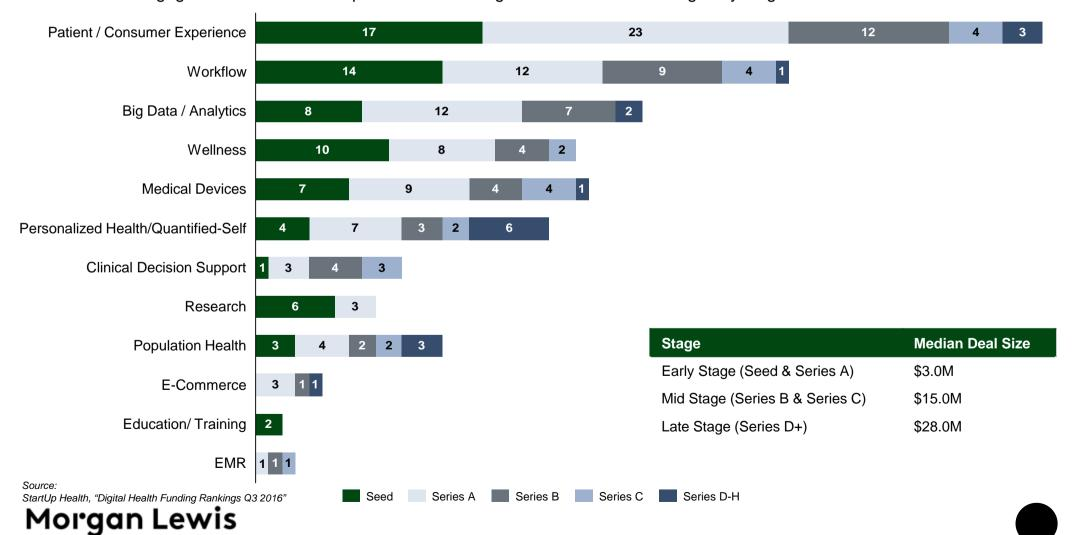
Sources:

Rock Health: "Digital Health Funding 2016 Midyear Review" StartUp Health, "Digital Health Funding Rankings 2016 Midyear Report"



Digital Health Deal Count by Stage YTD

- 65% of all deals this year are at the seed and Series A stage
- Deal volume has been increasing in Series A rounds
- Series B rounds remain consistent YoY at 20% of total deals
- Patient engagement & consumer experience are the highest in deal count among early stage rounds



Top 10 Most Active Digital Health Subsectors of 2016

	Subsector	\$ Invested	Deal Count	Avg. Deal Size
1	Patient / Consumer Experience	\$2.53B	101	\$25.1M
2	Wellness	\$918M	33	\$27.8M
3	Personalized Health / Quantified-Self	\$634M	26	\$24.4M
4	Big Data / Analytics	\$564M	40	\$14.1M
5	Medical Device	\$478M	40	\$12.0M
6	Workflow	\$419M	59	\$7.1M
7	Clinicial Decision Support	\$309M	20	\$15.4M
8	Population Health	\$248M	31	\$8.0M
9	E-commerce	\$242M	13	\$18.6M
10	Research	\$107M	15	\$7.1M

Top 10 Largest Digital Health Deals of 2016 YTD

	Company	\$ Invested	Market/Subsector	Notable Investor
1	Ping An Good Doctor	\$500M	Patient / Consumer Experience	Undisclosed
2	onduo Onward together	\$500M	Patient / Consumer Experience	Google
3	babytree www.babytree.com	\$448M	Patient / Consumer Experience	Matrix Partners
4	oscar	\$400M	Wellness/Insurance	Khosla Ventures
5	HUMAN LONGEVITY, INC.	\$220M	Personalized Health	Startup Health
6	→ FLATIRON	\$175M	Personalized Health	Roche Ventures
7	Weet you	\$160M	Wellness	GreenOaks Capital
8	Ciover	\$151M	Patient / Consumer Experience	Matrix Partners
9	♥® THALMIC LABS™	\$120M	Patient / Consumer Experience	Intel Capital Amazon Alexa Fund
10	GUARDANT HEALTH	\$100M	Medical Device	Lightspeed Venture Partners

Source: StartUp Health, "Digital Health Funding Ranklings Q3 2016"

Morgan Lewis

Top 10 Digital Health Deals under \$10M of 2016 YTD

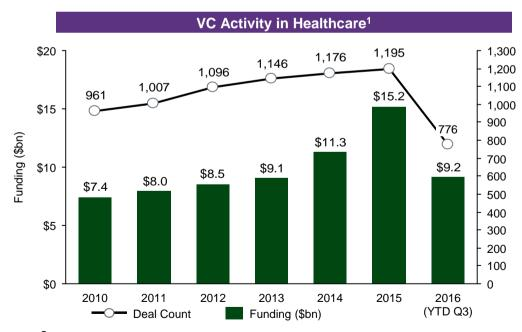
	Company	\$ Invested	Market/Subsector	Notable Investor	
1	Pierian Renabling personalized medicine	\$9.3M	Personalized Health / Genomics	Health Catalyst Capital Management	
2	⊘ NIM∆	\$9.2M	Medical Device / Nutrition	Foundry Group	
3	Resumpp	\$9.1M	Medical Device / Mobile App	Empire Capital Partners	
4	halo	\$9.0M	Medical Device / Wellness	Andreessen Horowitz	
5	somnoware	\$9.0M	Wellness / Big Data	TransLink Capital	
		φσισιι	<u> </u>	·	
6	Perthero Personalized Cancer Therapy	\$8.7M	Personalized Health / Oncology	Pilot Growth Equity	EAC Transaction
	(0)-			•	
6	Perthero Personalized Cancer Therapy	\$8.7M	Personalized Health / Oncology	Pilot Growth Equity	
6	Perthero Personalized Cancer Therapy farewell	\$8.7M \$8.5M	Personalized Health / Oncology Wellness / Nutrition	Pilot Growth Equity Undisclosed	

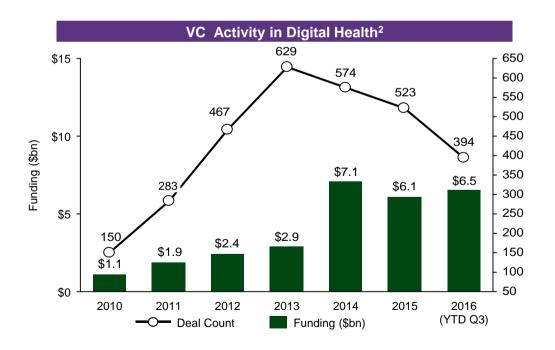
Source: StartUp Health, "Digital Health Funding Ranklings 2016 Midyear Report"

Mol'aan Lewis

Venture Capital in Healthcare & Digital Health

- The broader healthcare market is expected to experience the **second highest funding year** in the last ten years behind the 2015 funding year
- The digital health vertical is continuing to see robust funding opportunities. Q3 2016 saw nearly **\$2.4bn in deals**, with much of the activity being in early stage companies
- Over 500 unique investors have funded digital health companies in 2016 with over 140 investors funding multiple deals
- Innovation continues to thrive as **7,600 startups** around the world are developing solutions in digital health thereby increasing the quantity of U.S. dollars flowing into early stage companies
- 87 M&A digital health deals were closed by the 2016 midpoint, slightly above the 2015 midyear point





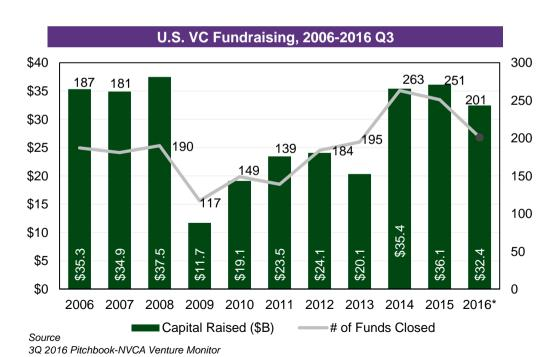
Source:

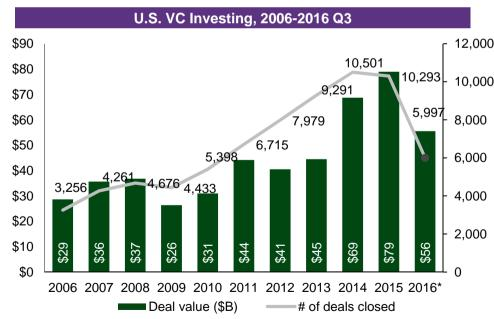
- 1. PitchBook
- Rock Health

Morgan Lewis

Venture Capital in the United States

- \$32B of venture capital raised in the first three quarters of 2016, which puts it on track to be the highest year since the dot com era
- In the third quarter of 2016, almost 2,000 investors deployed just short of \$15B in capital to over 1,600 companies in the entrepreneurial ecosystem
- M&A remains the most likely exit for venture backed companies with the median buyout price of \$100M, which is an 11 yr. high
- Corporate VC participation remains high as 804 deals accounting for \$26B of capital raised in 2016 YTD involved one or more strategic investors
- Annual deal flow is expected to decline in 2016 as financings are become more concentrated in fewer rounds





Morgan Lewis

Precedent M&A Transactions

- Transactions represent buy-out and M&A deals consummated in the digital health space with an emphasis on patient engagement, telemedicine, remote monitoring, care coordination, and other adjacent verticals
- Transaction multiples are typically reported only for large and/or public company targets and do not necessarily reflect valuation of mid/small sized deals.
- The following table summarizes the reported multiples:

(\$ in millions) M&A Transactions		erprise ′alue	EV / Revenue	EV / EBITDA
Median	\$	130.0	4.6x	20.0x
High 75th Quartile	1	3,548.5 508.1	15.6x 7.2x	44.8x 30.2x
Mean		817.2	5.8x	24.9x
25th Quartile Low		36.5 1.5	3.3x 1.4x	18.3x 12.7x



Target	(\$ in million	ns)		Enterprise	EV/	EV/
10/27/2016 Netsmar Technologies Inc. HealthMEDX Inc. - - - 10/20/2016 Allscripts Healthcare Solutions, Inc. Careport Health, Inc. - - - 10/19/2016 TrendShift, LLC Health Data Intelligence, LLC - - - 10/18/2016 Casamba, Inc. Health Data Intelligence, LLC - - - 9/30/2016 GCI Wolters Kluwer Health, Inc. Emmi Solutions, LLC 170.0 - - 9/26/2016 Sharecare, Inc. Sharecare Reality Lab - - - - 9/26/2016 Salus Telehealth, Inc. Video Medicine, Inc. - - - - 9/12/2016 Parallax Health Sciences, Inc. QOLPOM, INC. 2.3 - - 9/12/2016 MMS Holdings Corp. Essette, Inc. 20.0 - - 8/17/2016 MMS Holdings Corp. Essette, Inc. 20.0 - - 8/17/2016 MMS Holdings Corp. Essette, Inc. 20.0 - - 8/17/2016 MMS Holdings Corp. Essette, Inc. 20.0 - - 8/17		· · · · · · · · · · · · · · · · · · ·		Value	Revenue	EBITDA
0//20/2016 Allscripts Healthcare Solutions, Inc. Careport Health, Inc. - - - 10/19/2016 Casamba, Inc. Health Data Intelligence, LLC - - - 10/4/2016 Wolters Kluwer Health, Inc. Emmi Solutions, LLC 170.0 - - 9/30/2016 Sharecare, Inc. Sharecare Reality Lab - - - 9/28/2016 Salus Telehealth, Inc. Video Medicine, Inc. - - - 9/28/2016 Salus Telehealth, Inc. QOLPOM, INC. 2.3 - - 9/14/2016 Parallax Health Sciences, Inc. QOLPOM, INC. 2.3 - - 9/12/2016 Alos SE Anthelio Healthcare Solutions Inc. 275.0 1.4x - 9/12/2016 HMS Holdings Corp. Essette, Inc. 20.0 2.0 - - 8/12/2016 Influent Technologies, Inc. AcuteCare Telemedicine, LLC - - - - 8/19/2016 MediSolution Ltd. Artemis, Inc. - - - - - 8/19/2016 EOT Partners AB, EQT VII Press Ganey Holdings, Inc. 2.428.6 6.9x </td <td></td> <td>•</td> <td>,</td> <td>\$ -</td> <td>-</td> <td>-</td>		•	,	\$ -	-	-
10/19/2016 TrendShift, LLC Health Data Intelligence, LLC - - - 10/18/2016 Casamba, Inc. HealthWyse, LLC 170.0 - - 10/4/2016 Wolters Kluwer Health, Inc. Emmi Solutions, LLC 170.0 - - 9/30/2016 GCI CareConnect LLC - - - - 9/29/2016 Salus Telehealth, Inc. Sharecare Reality Lab - - - - 9/26/2016 Salus Telehealth, Inc. Video Medicine, Inc. - - - - 9/14/2016 Parallax Health Sciences, Inc. QOLPOM, INC. 2.3 - - 9/14/2016 Atos SE Anthelio Healthcare Solutions Inc. 2.0 - - 9/12/2016 Mb Sholdings Corp. Essette, Inc. 20.0 - - - 8/17/2016 In Touch Technologies, Inc. AcuteCare Telemedicine, LLC - - - - 8/17/2016 MediSolution Ltd. Artemis, Inc. - - -	10/27/2016	Netsmart Technologies Inc.	HealthMEDX, Inc.	-	-	-
10/18/2016 Casamba, Inc. HealthWyse, LLC - - - 10/4/2016 Wolters Kluwer Health, Inc. Emmi Solutions, LLC 170.0 - - 9/29/2016 Salus Felenalth, Inc. Sharecare Reality Lab - - - 9/26/2016 Salus Telehealth, Inc. Video Medicine, Inc. - - - 9/14/2016 Parallax Health Sciences, Inc. QOLPOM, INC. 2.3 - - 9/14/2016 Parallax Health Sciences, Inc. QOLPOM, INC. 2.3 - - 9/14/2016 Atos SE Anthelio Healthcare Solutions Inc. 275.0 1.4x - 9/7/2016 HMS Holdings Corp. Essette, Inc. 20.0 - - 8/29/2016 athenahealth, Inc. Filament Labs, Inc. 2.0 - - 8/17/2016 MediSolution Ltd. ActteCare Telemedicine, LLC - - - 8/17/2016 MediSolution Ltd. ActteCare Telemedicine, LLC - - - - 8/15/2016	10/20/2016	Allscripts Healthcare Solutions, Inc.	Careport Health, Inc.	-	-	-
10/4/2016 Wolters Kluwer Health, Inc. Emmi Solutions, LLC 170.0 - - 9/30/2016 GCI VcareConnect LLC - - - - 9/29/2016 Sharecare, Inc. Sharecare Reality Lab - - - - 9/26/2016 Salus Telehealth, Inc. Video Medicine, Inc. - - - - 9/14/2016 Parallax Health Sciences, Inc. QOLPOM, INC. 2.3 - - 9/14/2016 Atos SE Anthelio Healthcare Solutions Inc. 275.0 1.4x - 9/12/2016 Athenahealth, Inc. Filament Labs, Inc. - - - 8/15/2016 Infouch Technologies, Inc. AcuteCare Telemedicine, LLC - - - 8/15/2016 MediSolution Ltd. Artemis, Inc. - 2,428.6 6.9.9x 22.7x 8/15/2016 Echo Inc. Morrisey Associates Inc. 2,428.6 6.9.9x 22.7x 8/15/2016 Echo Inc. Norinklijke Philips N.V. Wellcentive, Inc. 247.		·		-	-	-
9/30/2016 GCI KCareConnect LLC - - - - 9/29/2016 Sharecare, Inc. Sharecare Reality Lab - - - 9/26/2016 Salus Telehealth, Inc. Video Medicine, Inc. - - - 9/14/2016 Parallax Health Sciences, Inc. QOLPOM, INC. 2.3 - - 9/14/2016 Atos SE Anthelio Healthcare Solutions Inc. 20.0 - - 8/29/2016 HMS Holdings Corp. Essette, Inc. 20.0 - - 8/29/2016 Introuch Technologies, Inc. AcuteCare Telemedicine, LLC - - - 8/15/2016 MediSolution Ltd. Artemis, Inc. - - - 8/9/2016 EQT Partners AB, EQT VII Press Ganey Holdings, Inc. 2,428.6 6.9x 22.7x 8/8/2016 Echo Inc. Morrisey Associates Inc. 48.0 3.8x - 7/10/2016 Koninktijke Philips N.V. Wellcentive, Inc. - - - 7/13/2016 Evol	10/18/2016	Casamba, Inc.		-	-	-
9/29/20/106 Sharecare, Inc. Sharecare Reality Lab - - - 9/26/2016 Salux Telehealth, Inc. Video Medicine, Inc. 2.3 - - 9/14/2016 Aros SE Anthelio Healthcare Solutions Inc. 275.0 1.4x - 9/12/2016 HMS Holdings Corp. Essette, Inc. 20.0 - - 8/29/2016 athenahealth, Inc. Filament Labs, Inc. 2.0 - - 8/17/2016 In Touch Technologies, Inc. AcuteCare Telemedicine, LLC - - - - 8/17/2016 EQT Partners AB, EQT VII Press Ganey Holdings, Inc. 2.428.6 6.9x 22.7x 8/9/2016 EQT Partners AB, EQT VII Press Ganey Holdings, Inc. 48.0 3.8x - 7/12/2016 Echo Inc. Morrisey Associates Inc. 48.0 3.8x - 7/13/2016 Evolunt Health, Inc. Valence Health, Inc. 247.3 - - 7/13/2016 Stella Technology, Inc. Zigen Health Services of PA, LLC - -	10/4/2016	Wolters Kluwer Health, Inc.		170.0	-	-
9/26/2016 Salus Telehealth, Inc. Video Medicine, Inc. - - - 9/14/2016 Parallax Health Sciences, Inc. QOLPOM, INC. 2.3 - - 9/12/2016 Atos SE Anthelio Healthcare Solutions Inc. 275.0 1.7 - 9/7/2016 HMS Holdings Corp. Essette, Inc. 20.0 - - 8/29/2016 athenahealth, Inc. Filament Labs, Inc. - - - 8/17/2016 InTouch Technologies, Inc. AcuteCare Telemedicine, LLC - - - 8/15/2016 MediSolution Ltd. Artemis, Inc. - - - - 8/9/2016 EQT Partners AB, EQT VII Press Ganey Holdings, Inc. 2,428.6 6.9x 22.7x 8/8/2016 Echo Inc. Morrisey Associates Inc. 48.0 3.8x - 7/13/2016 Exolent Health, Inc. Vellcentive, Inc. 247.3 - - 7/13/2016 Evolent Health, Inc. Zigron Health Services of PA, LLC - - -	9/30/2016	GCI	vCareConnect LLC	-	-	-
9/14/2016 Parallax Health Sciences, Inc. QOLPOM, INC. 2.3 - - 9/12/2016 Ato SE Anthelio Healthcare Solutions Inc. 275.0 1.4x - 9/7/2016 HMS Holdings Corp. Essette, Inc. 20.0 - - 8/29/2016 athenahealth, Inc. Filament Labs, Inc. - - - 8/17/2016 Indoub Technologies, Inc. AcuteCare Telemedicine, LLC - - - 8/15/2016 MediSolution Ltd. Atemis, Inc. - - - - 8/9/2016 EQT Partners AB, EQT VII Press Ganey Holdings, Inc. 2,428.6 6.9x 22.7x 8/8/2016 Echo Inc. Morrisey Associates Inc. 48.0 3.8x - 7/20/2016 Koiniklijke Philips N.V. Wellcentive, Inc. 2,428.6 6.9x 22.7x 8/8/2016 Evolent Health, Inc. Valence Health, Inc. 247.3 - - 7/13/2016 Stella Technology, Inc. Zigron Health Care LLC - - -	9/29/2016	Sharecare, Inc.	Sharecare Reality Lab	-	-	-
9/12/2016 Atos SE Anthelio Healthcare Solutions Inc. 275.0 1.4x - 9/7/2016 HMS Holdings Corp. Essette, Inc. 20.0 - - 8/29/2016 athenahealth, Inc. Filament Labs, Inc. - - - 8/17/2016 InTouch Technologies, Inc. Acute Care Telemedicine, LLC - - - 8/15/2016 MediSolution Ltd. Artemis, Inc. - - - - 8/9/2016 EQT Partners AB, EQT VII Press Ganey Holdings, Inc. 2,428.6 6.9x 22.7x 8/8/2016 Echo Inc. Morrisey Associates Inc. 48.0 3.8x - 7/20/2016 Koninklijke Philips N.V. Wellcenthe, Inc. - - - - 7/13/2016 Evolent Health, Inc. Valence Health, Inc. 247.3 - - 7/13/2016 Evolent Lealth, Inc. Zigron Healthcare LLC - - - - 7/13/2016 Geneva Glen Capital, LLC Southeastern Home Health Services of PA, LLC - <td< td=""><td>9/26/2016</td><td>Salus Telehealth, Inc.</td><td>Video Medicine, Inc.</td><td>-</td><td>-</td><td>-</td></td<>	9/26/2016	Salus Telehealth, Inc.	Video Medicine, Inc.	-	-	-
9/7/2016 HMS Holdings Corp. Essette, Inc. 20.0 - - 8/29/2016 athenahealth, Inc. Filament Labs, Inc. - - - 8/17/2016 InTouch Technologies, Inc. AcuteCare Telemedicine, LLC - - - 8/15/2016 MediSolution Ltd. Artemis, Inc. - - - - 8/9/2016 EQT Partners AB, EQT VII Press Ganey Holdings, Inc. 2,428.6 6.9x 22.7x 8/8/2016 Echo Inc. Morrisey Associates Inc. 48.0 3.8x - 7/20/2016 Koninklijke Philips N.V. Wellcentive, Inc. 2. 428.6 6.9x 22.7x 8/8/2016 Evolent Health, Inc. Valence Health, Inc. 2. - - - 7/13/2016 Stella Technology, Inc. Zigron Healthcare LLC 247.3 - - - 7/13/2016 Geneva Glen Capital, LLC Southeastern Home Health Services of PA, LLC - - - - 7/17/2016 Develus Systems Inc. Suncoast So	9/14/2016	Parallax Health Sciences, Inc.			-	-
8/29/2016 athenahealth, Inc. Filament Labs, Inc. - <td>9/12/2016</td> <td>Atos SE</td> <td>Anthelio Healthcare Solutions Inc.</td> <td>275.0</td> <td>1.4x</td> <td>-</td>	9/12/2016	Atos SE	Anthelio Healthcare Solutions Inc.	275.0	1.4x	-
8/17/2016 InTouch Technologies, Inc. AcuteCare Telemedicine, LLC - - - 8/15/2016 MediSolution Ltd. Artemis, Inc. - - - - 8/9/2016 EQT Partners AB, EQT VII Press Ganey Holdings, Inc. 2,428.6 6.9x 22.7x 8/8/2016 Echo Inc. Morrisey Associates Inc. 48.0 3.8x - 7/20/2016 Koninklijke Philips N.V. Wellcentive, Inc. - - - - 7/13/2016 Evolent Health, Inc. Valence Health, Inc. 247.3 - - 7/13/2016 Stella Technology, Inc. Zigron Healthcare LLC - - - - 7/12/2016 Geneva Glen Capital, LLC Southeastern Home Health Services of PA, LLC - - - 7/7/2016 Develus Systems Inc. Suncoast Solutions, Inc. - - - 7/7/2016 Connect America LLC Home Buddy, LLC - - - 6/30/2016 Teladoc, Inc. Healthiest You Corporation 155.8	9/7/2016	HMS Holdings Corp.	Essette, Inc.	20.0	-	-
8/15/2016 MediSolution Ltd. Artemis, Inc. - - - 8/9/2016 EQT Partners AB, EQT VII Press Ganey Holdings, Inc. 2,428.6 6.9x 22.7x 8/8/2016 Echo Inc. Morrisey Associates Inc. 48.0 3.8x - 7/20/2016 Koninklijke Philips N.V. Wellcentive, Inc. - - - - 7/13/2016 Evolent Health, Inc. Valence Health, Inc. 247.3 - - 7/13/2016 Stella Technology, Inc. Zigron Healthcare LLC - - - - 7/12/2016 Genewa Glen Capital, LLC Southeastern Home Health Services of PA, LLC - - - 7/12/2016 Develus Systems Inc. Suncoast Solutions, Inc. - - - 7/12/2016 Develus Systems Inc. Suncoast Solutions, Inc. - - - 6/30/2016 Teladoc, Inc. Healthiest You Corporation 155.8 15.6x - 6/28/2016 Medsphere Systems Corporation Chart-Logic, Inc. - - <td>8/29/2016</td> <td>athenahealth, Inc.</td> <td>Filament Labs, Inc.</td> <td>-</td> <td>-</td> <td>-</td>	8/29/2016	athenahealth, Inc.	Filament Labs, Inc.	-	-	-
8/9/2016 EQT Partners AB, EQT VII Press Ganey Holdings, Inc. 2,428.6 6.9x 22.7x 8/8/2016 Echo Inc. Morrisey Associates Inc. 48.0 3.8x - 7/20/2016 Koninklijke Philips N.V. Wellcentive, Inc. - - - - 7/13/2016 Evolent Health, Inc. Valence Health, Inc. 247.3 - - 7/13/2016 Evolent Health, Inc. Valence Health, Inc. 247.3 - - 7/13/2016 Evolent Health, Inc. Valence Health, Inc. 247.3 - - 7/13/2016 Stella Technology, Inc. Zigron Healthcare LLC - - - - - - 7/12/2016 Geneva Glen Capital, LLC Southeastern Home Health Services of PA, LLC -	8/17/2016	InTouch Technologies, Inc.	AcuteCare Telemedicine, LLC	-	-	-
8/8/2016 Echo Inc. Morrisey Associates Inc. 48.0 3.8x - 7/20/2016 Koninklijke Philips N.V. Wellcentive, Inc. - - - - 7/13/2016 Evolent Health, Inc. Valence Health, Inc. 247.3 - - 7/13/2016 Stella Technology, Inc. Zigron Healthcare LLC - - - - 7/12/2016 Geneva Glen Capital, LLC Southeastern Home Health Services of PA, LLC - - - - 7/7/2016 Develus Systems Inc. Suncoast Solutions, Inc. - <td< td=""><td>8/15/2016</td><td>MediSolution Ltd.</td><td>Artemis, Inc.</td><td>-</td><td>-</td><td>-</td></td<>	8/15/2016	MediSolution Ltd.	Artemis, Inc.	-	-	-
7/20/2016 Koninklijke Philips N.V. Wellcentive, Inc. - - - 7/13/2016 Evolent Health, Inc. Valence Health, Inc. 247.3 - - 7/13/2016 Stella Technology, Inc. Zigron Healthcare LLC - - - - 7/12/2016 Geneva Glen Capital, LLC Southeastern Home Health Services of PA, LLC - - - - 7/7/2016 Develus Systems Inc. Suncoast Solutions, Inc. - <td>8/9/2016</td> <td>EQT Partners AB, EQT VII</td> <td>Press Ganey Holdings, Inc.</td> <td>2,428.6</td> <td>6.9x</td> <td>22.7x</td>	8/9/2016	EQT Partners AB, EQT VII	Press Ganey Holdings, Inc.	2,428.6	6.9x	22.7x
7/13/2016 Ewolent Health, Inc. Valence Health, Inc. 247.3 - - 7/13/2016 Stella Technology, Inc. Zigron Healthcare LLC - - - - 7/12/2016 Geneva Glen Capital, LLC Southeastern Home Health Services of PA, LLC - - - 7/7/2016 Develus Systems Inc. Suncoast Solutions, Inc. - - - 7/7/2016 Connect America LLC Home Buddy, LLC - - - 6/30/2016 Teladoc, Inc. Healthiest You Corporation 155.8 15.6x - 6/28/2016 Medsphere Systems Corporation ChartLogic, Inc. - - - 6/13/2016 Hearst Health MedHOK, Inc. - - - 6/7/2016 DocPlanner.com Doctoralia Internet S.L. - - - 6/6/2016 NuVasive, Inc. BNN Holdings Corp. 98.0 2.0x - 5/19/2016 Canary Health Inc. bLife, Inc. - - - 5/3/2016 <	8/8/2016	Echo Inc.	Morrisey Associates Inc.	48.0	3.8x	-
7/13/2016 Stella Technology, Inc. Zigron Healthcare LLC - <	7/20/2016	Koninklijke Philips N.V.	Wellcentive, Inc.	-	-	-
7/12/2016 Geneva Glen Capital, LLC Southeastern Home Health Services of PA, LLC -	7/13/2016	Evolent Health, Inc.	Valence Health, Inc.	247.3	-	-
7/7/2016 Develus Systems Inc. Suncoast Solutions, Inc. - <t< td=""><td>7/13/2016</td><td>Stella Technology, Inc.</td><td>Zigron Healthcare LLC</td><td>-</td><td>-</td><td>-</td></t<>	7/13/2016	Stella Technology, Inc.	Zigron Healthcare LLC	-	-	-
7/7/2016 Connect America LLC Home Buddy, LLC -	7/12/2016	Geneva Glen Capital, LLC		-	-	-
6/30/2016 Teladoc, Inc. Healthiest You Corporation 155.8 15.6x - 6/28/2016 Medsphere Systems Corporation ChartLogic, Inc. - - - - 6/13/2016 Hearst Health MedHOK, Inc. - - - - 6/7/2016 DocPlanner.com Doctoralia Internet S.L. - - - - 6/6/2016 NuVasive, Inc. BNN Holdings Corp. 98.0 2.0x - 5/19/2016 Canary Health Inc. bLife, Inc. - - - - 5/3/2016 Quintiles IMS Holdings, Inc. IMS Health Holdings, Inc. 13,548.5 4.3x 17.7x 5/2/2016 MedData, Inc. Duet Health LLC - - - -		Develus Systems Inc.	Suncoast Solutions, Inc.	-	-	-
6/28/2016 Medsphere Systems Corporation ChartLogic, Inc. -	7/7/2016	Connect America LLC	Home Buddy, LLC	-	-	-
6/13/2016 Hearst Health MedHOK, Inc. -	6/30/2016	Teladoc, Inc.	Healthiest You Corporation	155.8	15.6x	-
6/7/2016 DocPlanner.com Doctoralia Internet S.L. - <td>6/28/2016</td> <td>Medsphere Systems Corporation</td> <td>ChartLogic, Inc.</td> <td>-</td> <td>-</td> <td>-</td>	6/28/2016	Medsphere Systems Corporation	ChartLogic, Inc.	-	-	-
6/6/2016 NuVasive, Inc. BNN Holdings Corp. 98.0 2.0x - 5/19/2016 Canary Health Inc. bLife, Inc. - - - - 5/3/2016 Quintiles IMS Holdings, Inc. IMS Health Holdings, Inc. 13,548.5 4.3x 17.7x 5/2/2016 MedData, Inc. Duet Health LLC - - - -	6/13/2016	Hearst Health	MedHOK, Inc.	-	-	-
5/19/2016 Canary Health Inc. bLife, Inc. - - - - - 5/3/2016 Quintiles IMS Holdings, Inc. IMS Health Holdings, Inc. 13,548.5 4.3x 17.7x 5/2/2016 MedData, Inc. Duet Health LLC - - - -	6/7/2016	DocPlanner.com	Doctoralia Internet S.L.	-	-	-
5/3/2016 Quintiles IMS Holdings, Inc. IMS Health Holdings, Inc. 13,548.5 4.3x 17.7x 5/2/2016 MedData, Inc. Duet Health LLC - - - -	6/6/2016	NuVasive, Inc.	BNN Holdings Corp.	98.0	2.0x	-
5/2/2016 MedData, Inc. Duet Health LLC	5/19/2016		bLife, Inc.	-	-	-
·	5/3/2016	Quintiles IMS Holdings, Inc.	IMS Health Holdings, Inc.	13,548.5	4.3x	17.7x
4/28/2016 GE Healthcare Limited Caradigm USA LLC	5/2/2016	MedData, Inc.	Duet Health LLC	-	-	-
	4/28/2016	GE Healthcare Limited	Caradigm USA LLC	-	-	-

(\$ in million		<u> </u>	Enterprise	EV /	EV /
Date	Buyer	Target	Value	Revenue	EBITDA
4/9/2016	TDG Holding Co., Ltd.	Dictum Health, Inc.	1.5	-	-
3/23/2016	GI Partners, LLC, Allscripts Healthcare Solutions, Inc.	Netsmart Technologies Inc.	950.0	-	-
3/14/2016	HealthTap Inc.	Docphin, Inc.	-	-	-
3/9/2016	Envision Healthcare Holdings, Inc.	Emergency Physicians Medical Group, PC	120.0	-	-
3/3/2016	Undisclosed	Data Driven Delivery Systems, LLC	-	-	-
3/1/2016	Scrypt, Inc.	J&H MEDSOFT, LLC	-	-	-
3/1/2016	Citra Health Solutions, Inc.	SironaHealth Inc.	-	-	-
2/29/2016	Decision Resources, Inc.	Adaptive Software LLC	24.5	7.7x	-
2/23/2016	Harbin Gloria Pharmaceuticals Co., Ltd	Proteus Digital Health, Inc.	25.0	-	-
2/22/2016	Resmed Corp.	Brightree LLC	800.0	7.1x	18.9x
2/18/2016	IBM Watson Health	Truven Holding Corp.	3,593.0	5.9x	35.0x
2/2/2016	Huron Consulting Group Inc.	MyRounding Solutions LLC	-	-	-
2/1/2016	Grey Healthcare Group, Inc.	The Lathe, LLC	-	-	-
1/28/2016	ALPHAEON Corporation	Eveo Communication Group, Inc.	-	-	-
1/18/2016	Agfa HealthCare NV	MphRx, Inc.	-	-	-
1/12/2016	Apollo Care Connect	Healarium, Inc.	1.5	-	-
	Anytime Fitness, LLC	Pumpone, LLC	-	-	-
12/10/2015	MDI Achieve, Inc.	Advanced Answers On Demand, Inc.	-	-	-
12/3/2015	GreatCall, Inc.	Lively, Inc.	-	-	-
12/3/2015	Welltok, Inc.	Silverlink Communications, LLC	-	-	-
11/25/2015	Computer Programs & Systems Inc.	Healthland, Inc.	243.7	2.1x	-
	PSKW, LLC	PDR Network, LLC	-	-	-
11/4/2015	Genoa, a QoL Healthcare Company, LLC	1DocWay, Inc.	-	-	-
11/2/2015	Pamplona Capital Management LLP	MedAssets, Inc.	2,775.2	3.6x	12.7x
10/30/2015	Quality Systems Inc.	HealthFusion Holdings, Inc.	201.1	8.0x	44.8x
10/29/2015	Undisclosed	Nawis & Company, LLC	-	-	-
10/26/2015	Roper Technologies, Inc.	Atlas Medical Software	48.0	-	-
10/21/2015	PatientSafe Solutions, Inc.	Vree Health, LLC	-	-	-
9/25/2015	Teva Pharmaceutical Industries Limited	Gecko Health Innovations, Inc.	-	-	-
9/10/2015	Riceland HealthCare, L.P.	Physician's Link Home Care, PLLC	-	-	-
9/9/2015	GetWellNetwork, Inc.	Skylight Healthcare Systems, Inc.	-	-	-
9/2/2015	Yardi Systems, Inc.	Optimus EMR, Inc.	-	-	-

(\$ in million	ns)		Enterprise	EV /	EV/
Date	Buyer	Target	Value	Revenue	EBITDA
9/2/2015	EDG Partners, LLC	PWNHealth, LLC	-	-	-
8/26/2015	Medical Specialties Distributors, LLC	Verbal Applications Inc.	-	-	-
8/25/2015	Authentidate Holding Corp.	Authentidate Holding Corp.	-	-	-
8/24/2015	Cornerstone Healthcare, Inc.	Apismellis Homecare, LLC	-	-	-
8/24/2015	Xerox Corporation	RSA Medical, LLC	141.0	-	-
8/24/2015	Inovalon Holdings, Inc.	Avalere Health LLC	139.9	2.8x	-
8/17/2015	Medical Advantage Group	Health Care Management, LLC	-	-	-
8/11/2015	Everyday Health, Inc.	Tea Leaves Health, LLC	50.0	10.2x	
8/6/2015	International Business Machines Corporation	Merge Healthcare Incorporated	1,022.7	4.5x	25.4x
7/31/2015	Securus Technologies, Inc.	Cara Clinicals, Inc.	-	-	-
7/23/2015	Aptus Health, Inc.	Quantia, Inc.	-	-	-
7/20/2015	MedVision, Inc.	Health Access Solutions, Inc.	-	-	-
7/6/2015	MediFAX-EDI Holding Company, Inc.	Altegra Health, Inc.	910.0	4.7x	-
6/30/2015	Nortek Security & Control, LLC	Numera, Inc., Certain Business Assets	40.0	13.3x	-
6/8/2015	Teladoc, Inc.	Stat Health Services Inc.	48.1	-	-
5/19/2015	Welltok, Inc.	Predilytics, Inc.	-	-	-
5/12/2015	MEDNAX, Inc.	Virtual Radiologic Corporation	500.0	2.7x	-
5/4/2015	Kura MD, Inc.	The Telemedicine Group, LLC	-	-	-
4/13/2015	International Business Machines Corporation	Explorys, Inc.	-	-	-
4/13/2015	International Business Machines Corporation	Phytel, Inc.	-	-	-
3/23/2015	ZeOmega, Inc.	HealthUnity Corporation	-	-	-
3/18/2015	Clinical Ink, Inc.	Florida Healthcare Analytics, Inc.	-	-	-
3/10/2015	Kareo, Inc.	DoctorBase, Inc.	-	-	-
3/9/2015	eHealth Solutions, Inc.	HomecareCRM, LLC	-	-	-
3/6/2015	Constant Care, LLC	Constant Care Technology, LLC	-	-	-
3/2/2015	Decision Resources, Inc.	Activate Networks, Inc.	-	-	-
12/9/2014	Avizia, Inc.	Emerge.MD, Inc.	-	-	-
12/7/2014	Neos Technologies, Inc.	AFrame Digital, Inc.	-	-	-
11/6/2014	The Jackson Clinic	eRAD Image Medical, Inc.	-	-	-
10/22/2014	North Bridge Growth Equity	Ingenious Med, Inc.	-	-	-
10/15/2014	Seniorlink, Inc.	Vayu Technologies	-	-	-
9/20/2014	UnitedHealth Group Ventures, LLC	Healthiest You Corporation	-	-	-

(\$ in million	ns)		Enterprise	EV/	EV /
Date	Buyer	Target	Value	Revenue	EBITDA
9/3/2014	Best Doctors, Inc.	Rise Health, Inc.	-	-	-
8/26/2014	Roper Technologies, Inc.	Strategic Healthcare Programs, LLC	-	-	-
8/5/2014	Premier Healthcare Solutions, Inc.	TheraDoc, Inc.	117.0	-	-
6/23/2014	Aldridge Minerals Inc.	Clyde Bennett & Associates	-	-	-
6/16/2014	WEX Inc.	Evolution1, Inc.	532.5	6.0x	20.0x
5/27/2014	Telerx Marketing Inc.	C3i Healthcare Connections	-	-	-
5/12/2014	The Advisory Board Company	HealthPost, Inc.	26.0	-	-
5/9/2014	Teladoc, Inc.	AmeriDoc, LLC	-	-	-
5/7/2014	Flatiron Health, Inc.	Altos Solutions, Inc.	-	-	-
4/22/2014	Undisclosed	Essence Group Holdings Corporation	-	-	-
4/14/2014	Citra Health Solutions, Inc.	MZI Healthcare, LLC	-	-	-
4/3/2014	ZirMed, Inc.	TransEngen, Inc.	-	-	-
3/17/2014	QuadMed, LLC	Stat Health Services Inc.	-	-	-
3/17/2014	Ebix Inc.	Curepet Corporation	6.4	-	-
3/14/2014	Cytta Corp.	Visual Telecommunications Network, Inc.	-	-	-
2/21/2014	3M Health Information Systems, Inc.	Treo Solutions, LLC	94.0	3.4x	-
2/19/2014	Optum, Inc.	Rally Health, Inc.	-	-	-
2/3/2014	CardioNet, Inc.	Mednet Healthcare Technologies, Inc.	15.9	-	-
1/14/2014	Surgical Information Systems, LLC	Amkai LLC	-	-	-
12/9/2013	Health Elements, LLC	WellnessFX, Inc.	-	-	-
9/4/2013	Teladoc, Inc.	Consult A Doctor, Inc.	-	-	-

- Transactions represent private placements consummated in the digital health space with an emphasis on patient engagement, telemedicine, remote monitoring, care coordination, and other adjacent verticals
- Transactions are primarily early stage rounds with \$2M or greater in fund raising
- Approximately 87% of financing rounds were provided by institutional financial investors whereas the remainder was provided by corporate/strategic investors (Source: Pitchbook and Rock Health)
- The following table summarizes the reported metrics:

(\$ in millions) Private Placement Transactions	Total action Size	Pre Money Valuation	Post Money Valuation	% Acquired
T mate T lacement maneactions				
Median	\$ 8.20	\$ 26.15	\$ 39.74	25.5%
High	175.00	955.00	1,130.00	83.3%
75th Quartile	18.08	77.02	110.99	35.5%
Mean	16.85	91.64	112.52	28.7%
25th Quartile	3.53	12.13	19.12	18.2%
Low	2.00	3.00	5.35	4.1%



(\$ in millions	s)		Round /	Total	Pre Money	Post Money	%
Date	Target	Lead Investor(s)	Stage	Transaction Size	Valuation	Valuation	Acquired
10/31/2016	Avizia	HealthQuest Capital	Α	\$ 17.00	\$ 31.13	\$ 48.13	35.3%
10/24/2016	Axial Healthcare	Oak HC/FT	В	17.04	38.32	55.36	30.8%
10/19/2016	4G Clinical	Schooner Capital	A1	5.00	-	-	na
10/14/2016	Ovia Health	Martin Ventures, Zaffre Investments	Α	10.00	35.29	45.29	22.1%
10/13/2016	Seamless Medical Systems	Undisclosed Investors	Early Stage	4.56	-	-	na
10/11/2016	Maestro Health	Oak HC/FT, Oak Investment Partners, SV Life Sciences Advisers	Α	59.04	11.80	70.84	83.3%
10/10/2016	Evidation Health	B Capital Group	В	15.00	32.18	47.18	31.8%
10/3/2016	Chiron Health	Undisclosed Investors	Early Stage	4.79	-	-	na
10/3/2016	MD Revolution	Undisclosed Investors	Early Stage	9.74	-	-	na
10/3/2016	Moxe Health	Safeguard Scientifics	Α	5.50	11.29	16.79	32.8%
10/3/2016	TreVia Digital Health	Undisclosed Investors	Early Stage	2.92	-	-	na
10/1/2016	CareSync	Tullis Health Investors	Later Stage	4.20	-	-	na
9/26/2016	Instamed	Carrick	В	50.00	225.00	275.00	18.2%
9/15/2016	Welltok	Bessemer Venture Partners, Emergence Capital Partners, Hearst Health Ventures	Е	46.70	450.06	486.76	9.6%
9/9/2016	Lemonaid Health	Undisclosed Investors	A1	2.08	26.26	28.33	7.3%
8/31/2016	Cordata Healthcare Innovations	First Health Capital Partners, CincyTech USA	Α	3.00	-	-	na
8/17/2016	ClearCare	Battery Ventures	Later Stage	60.00	-	-	na
8/9/2016	Accolade	AH Capital Management, Madrona Venture Group	F	70.00	500.00	570.00	12.3%
8/8/2016	Honor	Thirve Capital	В	42.00	118.00	160.00	26.3%
8/4/2016	Woundtech	Aldrich Capital Partners	Early Stage	40.00	14.71	54.71	73.1%
8/4/2016	Elation EMR	Draper Fisher Jurvetson	В	15.00	43.79	58.79	25.5%
8/1/2016	Statrad	Undisclosed Investors	Α	29.16	-	-	na
7/20/2016	Docent Health	Bessemer Venture Partners, NEA, Maverick Ventures	Α	17.10	-	-	na
7/19/2016	InfoBionic	Safeguard Scientifics	B1	8.20	4.00	12.20	67.2%
7/15/2016	Landmark Health	Francisco Partners	Early	60.75	-	-	na



(\$ in millions	s)		Round /	Total	Pre Money	Post Money	%
Date	Target	Lead Investor(s)	Stage	Transaction Size	Valuation	Valuation	Acquired
7/15/2016	Azalea Health	Kayne Anderson Capital Advisors	В	10.81	24.54	31.15	34.7%
7/15/2016	Medsphere Systems	Undisclosed Investors	Later Stage	15.30	-	-	na
7/13/2016	Caremerge	Insight Venture Partners	С	14.75	25.00	36.75	40.1%
6/30/2016	HealthPrize Technologies	Mansa Capital	В	4.43	20.00	24.43	18.1%
6/17/2016	Solera Health	Sandbox Industries, SJF Ventures	A1	4.00	18.58	22.00	18.2%
6/14/2016	Procured	HCA Holdings, Heritage Group	В	10.00	23.49	33.49	29.9%
6/9/2016	ePatientFinder	Undisclosed Investors	Seed	8.20	-	-	na
6/7/2016	Docplanner	Target Global	С	20.00	-	-	na
6/7/2016	Jiff	Rosemark Capital	С	41.15	-	-	na
6/2/2016	Vital Connect	Undisclosed Investors	В	22.10	150.00	172.10	12.8%
6/1/2016	Fruit Street Health	Undisclosed Investors	Early Stage	5.40	-	-	na
6/1/2016	RubiconMD	Waterline Ventures	Α	4.00	-	-	na
5/31/2016	RetraceHealth	Lemhi Ventures	Α	6.53	-	-	na
5/31/2016	Talkspace	Norwest Venture Partners	В	15.00	49.65	64.65	23.2%
5/27/2016	Silvervue	Pritzker Group Venture Capital, GE Ventures	Early	17.85	-	-	na
5/25/2016	Wellth	AXA Strategic Ventures	Early	2.00	-	-	na
5/18/2016	Virtual Health	Edison Partners	Early Stage	2.55	-	-	na
5/10/2016	eVariant	Goldman Sachs	С	42.34	127.00	169.34	25.0%
5/3/2016	Envera Health	Harbert Growth Partners, Noro-Moseley Partners	В	14.00	17.75	26.75	52.3%
5/2/2016	WeCounsel	CVH Holdings, Longmeadow Capital Partners, Point Judith Capital	Early Stage	3.50	-	-	na
4/25/2016	Augmedix	Redmile Group, DCM Ventures, Emergence Capital Partners	A2	17.00	123.00	140.00	12.1%
4/22/2016	Livongo	Merck, Cowen Pvt. Investments, Sapphire Ventures	С	43.50	149.96	199.43	21.8%
4/21/2016	TripleCare	Apple Tree Partners	В	2.50	6.87	9.37	26.7%
4/14/2016	Quartet Health	Google Ventures	В	40.00	111.48	151.48	26.4%



(\$ in millions	s)		Round /	Total	Pre Money	Post Money	%
Date	Target	Lead Investor(s)	Stage	Transaction Size	Valuation	Valuation	Acquired
4/7/2016	HealthVerity	Flare Capital Partners, Greycroft Partners	Α	7.19	11.91	19.10	37.6%
4/6/2016	CrossChx	Drive Capital, Healthy Ventures, Khosla Ventures	С	15.45	67.21	82.66	18.7%
4/6/2016	Bright Health	Bessemer Venture Partners, NEA	Α	80.00	35.00	115.00	69.6%
3/28/2016	OnShift	Health Velocity Capital	D	18.00	65.00	83.00	21.7%
3/25/2016	MedAware Solutions	BioGenerator	Α	2.50	7.00	9.50	26.3%
3/13/2016	Welltok	NEA	С	22.26	96.64	118.90	18.7%
2/25/2016	Vivify Health	UPMC Health System	В	17.00	51.24	68.24	24.9%
2/16/2016	Protenus	Arthur Ventures, Cognosante, LionBird	Α	4.00	7.10	11.10	36.0%
1/26/2016	SnapMD	Shea Ventures, TYLT Ventures, Whittier Trust	Α	5.30	13.86	19.16	27.7%
1/19/2016	4G Clinical	Schooner Capital	Α	2.50	-	-	na
1/19/2016	Captricity	White Mountains Insurance Group	С	35.00	95.83	130.83	26.8%
1/12/2016	Docent Health	Bessemer Venture Partners, NEA, Maverick Ventures	Seed	2.10	-	-	na
1/7/2016	Push Doctor	Oxford Capital Partners, Draper Espirit	Α	8.50	-	-	na
1/6/2016	Flatiron Health	Roche Pharmaceuticals	С	175.00	955.00	1,130.00	15.5%
1/4/2016	Zipnosis	Safeguard Scientifics	Α	17.00	-	-	na
12/31/2015	MD Revolution	Jump Capital	Early stage	22.46	-	-	na
12/29/2015	Envera Health	New Richmond Ventures	Seed	4.00	8.00	12.00	33.3%
12/29/2015	PokitDok	Lemhi Ventures	В	38.10	50.00	88.10	43.2%
12/22/2015	TreVia Digital Health	Alliance Healthcare Partners	Early Stage	2.00	-	-	na
12/16/2015	Clariture	Undisclosed Investors	Α	3.50	-	-	na
12/15/2015	Chiron Health	Capital Factory	Seed	2.30	-	-	na
12/7/2015	Twine Health	Khosla Ventures	Α	6.75	-	-	na
12/7/2015	Welltok	Undisclosed Investors	D3	38.05	412.01	450.06	8.5%
12/2/2015	Seamless Medical Systems	Sun Mountain Capital, New England Development Investments	В	2.50	-	-	na



(\$ in millions	s)		Round /	Total	Pre Money	Post Money	%
Date	Target	Lead Investor(s)	Stage	Transaction Size	Valuation	Valuation	Acquired
12/2/2015	Seamless Medical Systems	New England Development, Sun Mountain Capital	Early Stage	2.50	-	-	na
11/10/2015	Patient IO	Mercury Fund	Early Stage	3.32	-	-	na
11/6/2015	Solera Health	Blue Cross Blue Shield Ventures	Α	7.00	6.72	10.72	65.3%
11/5/2015	AlayaCare	Hedgewood, RecapHealth Ventures	Early Stage	3.60	-	-	na
11/2/2015	Medsphere Systems	Azure Capital	В	9.60	50.78	60.38	15.9%
10/30/2015	Welltok	EDB Investments, Flare Capital Partners, Georgian Partners	D2	45.00	366.23	411.23	10.9%
10/21/2015	H2 Wellness	-	Α	3.10	20.28	23.38	13.3%
10/16/2015	RxWiki	LiveOak Venture Partners, Milestone Venture Partners	Α	5.75	3.76	9.51	60.5%
10/14/2015	Lyra Health	Greylock Partners, Venrock	Α	35.00	63.96	98.96	35.4%
10/7/2015	CareSync	Greycroft Partners, Harbert Growth Partners, Merck Global Health Innovation	В	18.00	28.28	46.28	38.9%
10/7/2015	Redox	.406 Ventures	А	3.54	-	-	na
9/30/2015	MedZed	Undisclosed Investors	Seed	3.20	-	-	na
9/16/2015	Leaf Healthcare	Undisclosed Investors	D	3.30	26.04	29.34	11.2%
9/10/2015	Well Bridge Health	Undisclosed Investors	Early Stage	2.75	-	-	na
8/13/2015	Lemonaid Health	Undisclosed Investors	Α	6.60	18.63	25.23	26.2%
7/29/2015	Advanced ICU Care	Undisclosed Investors	E	7.32	-	-	na
7/20/2015	Axial Healthcare	.406 Ventures	A2	8.00	6.77	14.77	54.2%
7/16/2015	Accolade	Independence Blue Cross, McKesson Ventures	Е	22.50	477.24	499.74	4.5%
7/14/2015	TytoCare	Cambia Health Solutions	В	11.00	-	-	na
7/1/2015	Chiron Health	Undisclosed Investors	Seed	2.00	-	-	na
6/29/2015	Wildflower Health	Easton Capital Investment Group, Hatteras Venture Partners	В	5.00	9.79	14.79	33.8%
6/29/2015	HealthLoop	Undisclosed Investor	B1	2.00	46.83	48.83	4.1%
6/26/2015	Lyra Health	Castlight Health	Seed	3.10	7.13	10.23	30.3%



		Round /	Total	Pre Money	Post Money	%
Target	Lead Investor(s)	Stage	Transaction Size	Valuation	Valuation	Acquired
Cureatr	Cerner Capital, Deerfield Management	В	13.00	14.46	27.46	47.3%
MDLIVE	Bedford Funding, Las Olas Venture Capital	D	50.00	200.00	250.00	20.0%
Sense.ly	Alchemist Accelerator, Launchpad Digital Health, Orange Ventures	Α	2.36	7.90	10.26	23.0%
Careport Health	Baseline Ventures	Early Stage	3.79	-	-	na
Ovia Health	Zaffre Investments	Seed	3.22	22.32	25.54	12.6%
Talkspace	Spark Capital, SoftBank	Α	9.56	15.92	25.47	37.5%
Docplanner	EBRD Venture Capital	В	10.00	-	-	na
DrFirst	Savano Capital Partners	Α	3.50	21.25	24.75	14.1%
WebCareHealth	Next Level Ventures	Α	2.50	-	-	na
CrossChx	Drive Capital, Khosla Ventures	В	15.00	49.33	64.33	23.3%
Fruit Street Health	Undisclosed Investors	Seed	2.00	-	-	na
Ayogo Health	7wire Ventures, Excel Venture Management, Merck Global Health Innovation	Α	2.50	-	-	na
Livongo	Draper Fisher Jurvetson, General Catalyst Partners, Kleiner Perkins Caufield & Byers	В	20.00	67.15	87.15	22.9%
Quartet Health	Oak HC/FT	Α	7.00	12.64	19.64	35.6%
Honor	Andreeseen Horowitz	Α	20.00	46.00	66.00	30.3%
Spruce Health	Baseline Ventures, Cowboy Ventures, Kleiner Perkins Caufield & Byers, Google Ventures	А	15.00	-	-	na
Eko Devices	SGH Capital, Stanford StartX	Early stage	2.00	-	-	na
HealthLoop	Canvas Venture Fund, Subtraction Capital	Early Stage	3.00	20.42	23.42	12.8%
CirrusMD	New York Angels, Sand Hill Angels, The Broe Group	Seed	2.35	3.00	5.35	43.9%
DocuTap	Bessemer Venture Partners	D	6.00	63.24	69.25	8.7%
	Cureatr MDLIVE Sense.ly Careport Health Ovia Health Talkspace Docplanner DrFirst WebCareHealth CrossChx Fruit Street Health Ayogo Health Livongo Quartet Health Honor Spruce Health Eko Devices HealthLoop CirrusMD	Cureatr Cerner Capital, Deerfield Management MDLIVE Bedford Funding, Las Olas Venture Capital Sense.ly Alchemist Accelerator, Launchpad Digital Health, Orange Ventures Careport Health Baseline Ventures Careport Health Zaffre Investments Talkspace Spark Capital, SoftBank Docplanner EBRD Venture Capital DrFirst Savano Capital Partners WebCareHealth Next Level Ventures CrossChx Drive Capital, Khosla Ventures Fruit Street Health Undisclosed Investors Ayogo Health Twire Ventures, Excel Venture Management, Merck Global Health Innovation Livongo Draper Fisher Jurvetson, General Catalyst Partners, Kleiner Perkins Caufield & Byers Quartet Health Dak HC/FT Honor Andreeseen Horowitz Spruce Health Baseline Ventures, Cowboy Ventures, Kleiner Perkins Caufield & Byers, Google Ventures Eko Devices SGH Capital, Stanford StartX HealthLoop Canvas Venture Fund, Subtraction Capital CirrusMD New York Angels, Sand Hill Angels, The	Cureatr Cerner Capital, Deerfield Management B MDLIVE Bedford Funding, Las Olas Venture Capital Sense.ly Alchemist Accelerator, Launchpad Digital Health, Orange Ventures Careport Health Baseline Ventures Early Stage Ovia Health Zaffre Investments Seed Talkspace Spark Capital, SoftBank A Docplanner EBRD Venture Capital B DrFirst Savano Capital Partners A WebCareHealth Next Level Ventures B Fruit Street Health Undisclosed Investors Seed Ayogo Health Twire Ventures, Excel Venture A Management, Merck Global Health Innovation Livongo Draper Fisher Jurvetson, General B Catalyst Partners, Kleiner Perkins Caufield & Byers Quartet Health Dasseline Ventures, Cowboy Ventures, A Kleiner Perkins Caufield & Byers, Google Ventures Eko Devices SGH Capital, Stanford StartX Early Stage CirrusMD New York Angels, Sand Hill Angels, The Broe Group	Target Lead Investor(s) Stage Transaction Size Cureatr Cerner Capital, Deerfield Management B 13.00 MDLIVE Bedford Funding, Las Olas Venture Capital D 50.00 Sense.ly Alchemist Accelerator, Launchpad Digital Health, Orange Ventures A 2.36 Careport Health Baseline Ventures Early Stage 3.79 Ovia Health Zaffre Investments Seed 3.22 Talkspace Spark Capital, SoftBank A 9.56 Docplanner EBRD Venture Capital B 10.00 Dririst Savano Capital Partners A 3.50 WebCareHealth Next Level Ventures A 2.50 CrossChx Drive Capital, Khosla Ventures B 15.00 Fruit Street Health Undisclosed Investors Seed 2.00 Ayogo Health Twire Ventures, Excel Venture A 2.50 Ayogo Health Twire Ventures, Excel Venture A 2.50 Ayogo Health Twire Ventures, Excel Venture A 2.00 <td>Cureatr Cerner Capital, Deerfield Management B 13.00 14.46 MDLIVE Bedford Funding, Las Olas Venture Capital D 50.00 200.00 Sense.ly Alchemist Accelerator, Launchpad Digital Health, Orange Ventures A 2.36 7.90 Careport Health Baseline Ventures Early Stage 3.79 - Careport Health Baseline Ventures Seed 3.22 22.32 Talkspace Spark Capital, SoftBank A 9.56 15.92 Docplanner EBRD Venture Capital B 10.00 - DrFirst Savano Capital Partners A 2.50 - WebCareHealth Next Level Ventures A 2.50 - CrossChx Drive Capital, Khosla Ventures B 15.00 49.33 Fruit Street Health Undisclosed Investors Seed 2.00 - Ayogo Health Twire Ventures, Excel Venture A 2.50 - Ayogo Health Twire Ventures, Excel Venture A 2.00 67.15</td> <td>Cureatr Cermer Capital, Deerfield Management B 13.00 14.46 27.46 MDLIVE Bedford Funding, Las Olas Venture Capital D 50.00 200.00 250.00 Sense.ly Alchemist Accelerator, Launchpad Digital Health, Orange Ventures A 2.36 7.90 10.26 Careport Health Baseline Ventures Early Stage 3.79 - - Careport Health Baseline Ventures Seed 3.22 22.32 25.54 Careport Health Baseline Ventures Seed 3.20 2.23 25.54 Talkspace Spark Capital, SoftBank A 9.56 15.92 25.47 Docplanner EBRD Venture Capital B 10.00 - - Driver Savano Capital Partners A 2.50 - - WebCareHealth Next Level Ventures B 15.00 49.33 64.33 Fruit Street Health Undisclosed Investors Seed 2.00 - - Ayogo Health Twire Ventures, Sce</td>	Cureatr Cerner Capital, Deerfield Management B 13.00 14.46 MDLIVE Bedford Funding, Las Olas Venture Capital D 50.00 200.00 Sense.ly Alchemist Accelerator, Launchpad Digital Health, Orange Ventures A 2.36 7.90 Careport Health Baseline Ventures Early Stage 3.79 - Careport Health Baseline Ventures Seed 3.22 22.32 Talkspace Spark Capital, SoftBank A 9.56 15.92 Docplanner EBRD Venture Capital B 10.00 - DrFirst Savano Capital Partners A 2.50 - WebCareHealth Next Level Ventures A 2.50 - CrossChx Drive Capital, Khosla Ventures B 15.00 49.33 Fruit Street Health Undisclosed Investors Seed 2.00 - Ayogo Health Twire Ventures, Excel Venture A 2.50 - Ayogo Health Twire Ventures, Excel Venture A 2.00 67.15	Cureatr Cermer Capital, Deerfield Management B 13.00 14.46 27.46 MDLIVE Bedford Funding, Las Olas Venture Capital D 50.00 200.00 250.00 Sense.ly Alchemist Accelerator, Launchpad Digital Health, Orange Ventures A 2.36 7.90 10.26 Careport Health Baseline Ventures Early Stage 3.79 - - Careport Health Baseline Ventures Seed 3.22 22.32 25.54 Careport Health Baseline Ventures Seed 3.20 2.23 25.54 Talkspace Spark Capital, SoftBank A 9.56 15.92 25.47 Docplanner EBRD Venture Capital B 10.00 - - Driver Savano Capital Partners A 2.50 - - WebCareHealth Next Level Ventures B 15.00 49.33 64.33 Fruit Street Health Undisclosed Investors Seed 2.00 - - Ayogo Health Twire Ventures, Sce



(\$ in millions			Round /	Total	Pre Money	Post Money	%
Date	Target	Lead Investor(s)	Stage	Transaction Size	Valuation	Valuation	Acquired
1/28/2015	HealthSpot	BlueTree Allied Angels, Xerox Ventures	Later Stage	11.56	-	-	na
1/15/2015	INRange Systems	BlueTree Allied Angels, Hopewell Ventures, Life Sciences Greenhouse of Central PA	В	7.12	23.59	30.71	23.2%
1/15/2015	Evidation Health	GE Ventures	Α	6.17	12.75	18.91	32.6%
1/12/2015	Augmedix	DCM Ventures, Emergence Capital Partners	Α	16.00	56.76	72.76	22.0%
1/8/2015	Welltok	Bessemer Venture Partners	D	37.00	179.13	216.13	17.1%
1/8/2015	Welltok	Bessemer Venture Partners	D1	37.00	179.13	216.13	17.1%
1/6/2015	Caremerge	Arsenal Venture Partners, Cambia Health Solutions, GE Ventures, Generator Ventures, Link-age Ventures	В	4.00	14.69	18.69	21.4%
12/15/2014	American Well	Anthem, InVenture Partners	С	81.19	603.00	684.19	11.9%
12/3/2014	Instamed	Undisclosed Investors	Α	16.80	171.20	188.00	8.9%
12/1/2014	AlayaCare	Klass Capital	Early stage	2.40	-	-	na
12/1/2014	Predilytics	Qualcomm Ventures	С	10.00	32.73	42.73	23.4%
11/21/2014	InfoBionic	Safeguard Scientifics	В	16.95	12.52	29.47	57.5%
10/24/2014	CivicHealth	Link-age Ventures, Ziegler Healthcare Capital	В	3.50	5.50	9.00	38.9%
10/21/2014	CareSync	CDH Solutions, Clearwell Group, Travis Bond, Tullis Health Investors	Α	4.25	8.52	12.77	33.3%
9/25/2014	Spruce	Baseline Ventures, Cowboy Ventures, Joe Greenstein, Kleiner Perkins Caufield & Byers, Lee Linden	Seed	2.00	8.00	10.00	20.0%
9/23/2014	Jiff	Venrock	В	18.50	8.87	27.37	67.6%
9/18/2014	Teladoc	Jafco Ventures	F	57.14	185.84	242.98	23.5%
8/20/2014	HealthPrize Technologies	Mansa Capital	Α	3.00	-	-	na
7/31/2014	Epion Health	Deerfield Management	Α	6.81	9.23	16.04	42.5%
7/15/2014	Captricity	Accomplice VC, Atlas Venture	В	11.25	21.79	33.04	34.0%
6/18/2014	Maxwell Health	McKesson Ventures, Bessemer Venture Partners	В	11.00	54.55	65.55	16.8%



(\$ in millions)			Round /	Total	Pre Money	Post Money	%
Date	Target	Lead Investor(s)	Stage	Transaction Size	Valuation	Valuation	Acquired
5/31/2014	Augmedix	DCM Ventures, Emergence Capital Partners	Seed	7.30	24.00	31.30	23.3%
5/16/2014	QPID	New Leaf Venture Partners	В	12.31	17.00	29.31	42.0%
5/16/2014	VoCare	Elevate Ventures, SAW Capital	Α	5.00	-	-	na
5/14/2014	Oscar	Formation 8	Early Stage	80.00	720.00	800.00	10.0%
5/12/2014	Vivify Health	Ascension Health Ventures, Heritage Group	Α	3.62	11.19	14.81	24.4%
5/8/2014	Flatiron Health	Google Ventures	В	130.00	195.00	325.00	40.0%
5/5/2014	eVariant	Lightspeed Venture Partners	В	18.30	79.48	97.77	18.7%
5/5/2014	Accolade	Escalate Capital Partners	Later Stage	2.80	-	-	na
5/2/2014 I	HealthSpot	Early Stage Partners	Later Stage	18.32	-	-	na
4/3/2014	TripleCare	Apple Tree Partners	Α	2.25	4.69	6.94	32.4%
3/21/2014 I	Procured	Clayton Associates	Α	4.00	8.65	12.65	31.6%
3/17/2014	TytoCare	OrbiMed	Α	6.00	-	-	na
2/4/2014 I	RxLabelReader	IncWell	Early Stage	2.00	-	-	na
1/29/2014	OnShift	HLM Venture Partners	С	7.10	28.41	35.51	20.0%
1/22/2014 I	MDLIVE	Heritage Group, Sutter Health Master Trust	С	23.60	69.62	93.23	25.3%
1/21/2014	Issio Solutions	-	В	3.00	6.73	9.73	30.8%
1/9/2014	Oscar	Founders Fund	Early Stage	30.00	310.00	340.00	8.8%
12/27/2013 I	Leaf Healthcare	Undisclosed Investors	С	6.80	15.52	22.32	30.5%
12/19/2013 I	Medicinia	Redpoint Ventures	Early Stage	9.82	-	-	na
12/12/2013	Accolade	Carrick Capital Partners	D	30.00	312.49	342.49	8.8%
12/9/2013 I	HealthLoop	Undisclosed Investors	Early Stage	10.15	7.36	17.51	58.0%
12/4/2013	Shareable Ink	Lemhi Ventures	С	10.81	14.30	25.11	43.1%
11/14/2013	Acupera	Liebkind, The Whittemore Collection	Α	6.00	12.00	16.00	37.5%



Morgan Lewis



2. CASE STUDIES

Perthera Equity Investment



Investors
 Pilot Growth Invests in growth-stage technology companies that require capital and strategic resources to accelerate their growth. The firm funds minority investments including early stage venture and growth equity investments.
The Transaction
\$7.5 million of growth equity raised from Pilot Growth
 The competitive environment that Evergreen created resulted in Perthera being able to negotiate favorable terms for the investment – non-participating preferred
stock.

Sale of Happtique to SocialWellth



Happtique	SocialWellth
 Happtique was founded and owned by the Greater NY Hospital Association (GNYHA), and pioneered the indexing and prescribing of health apps 	 Provider of web based consumer care management systems to individuals, third party administrators and employers.
 Happtique needed an outside capital infusion or strategic partner to continue the development and progress of the company 	The company integrates an individual's health risk assessment with medical and pharmacy claims, laboratory test results and biometric data to provide personalized and
 GNYHA desired to de-consolidate Happtique for financial reporting purposes and relieve itself of the financial commitment required for the company's continued development 	 actionable healthcare programs. It provides health related concepts through interactive health education information, photos and videos.
Strategic Rationale	The Transaction
Happtique provides SocialWellth significant health system customers and growing sales pipeline	SocialWellth acquired Happtique in a tax efficient stock for stock transaction
 Happtique and SocialWellth were two of the early market pioneers in launching digital health curation services within two distrinict markets. 	GNYHA was able to deconsolidate Happtique and still have upside based on their continued equity participation in SocialWellth
 By combining both entities, the resulting company would offer a new perspective on digital health curation and provide product synergies 	555.4

Sale of ROI Companies to Bolder Healthcare/Edgewater



The ROI Companies	Bolder Healthcare/Edgewater
The ROI Companies is a full service revenue cycle management firm specializing in the healthcare industry	 Bolder Healthcare Solutions was acquired by The Edgewater Funds in August 2012
ROI provides services to hospitals and physician groups including insurance billing and follow-up, coding, consulting, cash acceleration and collections	 Bolder is a provider of revenue cycle management services to hospitals and physicians and offers tools for providers in order to improve their financial performance
The management team wanted to evaluated different liquidity options for shareholders, as well as potential avenues for inorganic growth	 Edgewater acquired Bolder Healthcare with a veteran management team focused on growing the business to gain market presence
	 Edgewater currently has approximately \$2.1 billion in assets under management across several funds
Strategic Rationale	The Transaction
 Provides immediate scale to Bolder platform Cost synergies Industry expertise of ROI management with strategic vision for growth 	 ROI was successfully recapitalized by selling a majority stake to Bolder Healthcare Solutions while allowing the ROI management team to retain a minority stake in the new company Evergreen structured the most efficient and optimal terms of the transaction for ROI's shareholders and management The favorable transaction structure enabled ROI's president to continue leading the company's growth efforts under its new partnership



Office Locations



Metropolitan Baltimore, MD Office 9256 Bendix Road | Suite 300 Columbia, MD 21045 | 410.997.6000



Metropolitan Washington, D.C. Office 8000 Towers Crescent Drive | Suite 850 Tysons Corner, VA 22182 | 571.406.5230

Our Global Reach

Our Locations

Africa
Asia Pacific
Europe
Latin America
Middle East
North America

Almaty
Astana
Beijing
Boston
Brussels
Chicago

Dallas Dubai Frankfurt Hartford Houston London

Los Angeles Miami Moscow New York Orange County Paris

Philadelphia
Pittsburgh
Princeton
San Francisco
Santa Monica
Shanghai

Silicon Valley
Singapore
Tokyo
Washington, DC
Wilmington

